

ARISTOTLE STRATEGIC INCOME FUND

(FORMERLY PACIFIC FUNDS STRATEGIC INCOME)

MARCH 31, 2024

Morningstar Rating[™] as of 3/31/24

Overall Rating out of 315 Multisector Bond funds based on risk-adjusted returns.



Class I-2

Investment Goal*

The fund seeks a high level of current income and may also seek capital appreciation.

Investment Management

Sub-advised by Aristotle Pacific Capital, LLC

Portfolio Managers

Brian M. Robertson, CFA

Senior Managing Director 20 years of investment experience

Michael Marzouk, CFA

Senior Managing Director 26 years of investment experience

David Weismiller, CFA

Senior Managing Director 26 years of investment experience

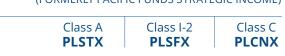
Investment Adviser

Aristotle Investment Services, LLC

30-Day SEC Yield

30-Day SEC Yield is 6.08% without fee waivers and expense reimbursements.

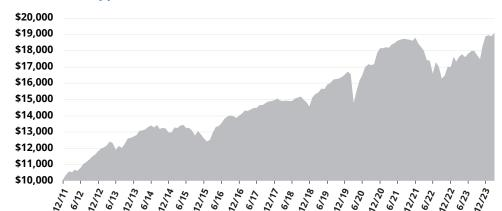
6.08%



Aristotle Strategic Income Fund offers shareholders:

- **Current Income:** Seeks steady streams of income.
- Broad Perspective: Seeks opportunities across a wide range of securities.
- **Corporate Focus:** Portfolio management team that specializes in fixed-income asset management based on a foundation of corporate credit research.

Growth of a Hypothetical \$10,000 Investment—Class I-2



	Total Returns (%)			Annualized Total Returns (%)			
	3-Month	YTD	1-Year	3-Year	5-Year	10-Year	Since Fund Inception
Class A—NAV ^{2,3}	1.29	1.29	8.33	1.43	4.10	3.60	5.16
Class A—MOP ^{2,3}	-3.05	-3.05	3.75	-0.03	3.21	3.15	4.80
Class I-2 ³	1.25	1.25	8.46	1.67	4.36	3.86	5.42
Bloomberg US Aggregate Bond Index	-0.78	-0.78	1.70	-2.46	0.36	1.54	1.58
Calendar Year-End							

Calendar Year-End Returns (%)	2014	2015	2016	2017	2018	2019	2020	2021	2022	2023
Class A—NAV ^{2,3}	1.66	-3.14	11.02	6.59	-3.01	13.33	9.42	3.28	-9.87	10.84
Class A—MOP ^{2,3}	-2.67	-7.23	6.30	2.05	-7.11	8.51	4.75	-1.07	-13.69	6.15
Class I-2 ³	1.93	-2.80	11.19	6.85	-2.77	13.61	9.79	3.45	-9.65	11.20
Bloomberg US Aggregate Bond Index	5.97	0.55	2.65	3.54	0.01	8.72	7.51	-1.54	-13.01	5.53

Fund Information	Class A	Class I-2
Inception Date	6/29/12	6/29/12
Gross/Net Expense Ratio (%)	0.94/0.94	0.69/0.69

Past Performance is not indicative of future results. Returns reflect reinvestment of dividends/distributions. Investment return and principal value will fluctuate so that an investor's shares, when redeemed, may be worth more or less than their original cost. The investment adviser has agreed to waive a portion of its management fee subject to net assets under management through 7/31/25. Current performance may be lower or higher than the performance quoted. Performance current to the most recent month end may be found at www.aristotlefunds.com/performance or by calling 1-844-274-7885. Please see the current prospectus for detailed information.

¹Class I-2 shown. The 30-Day SEC Yield represents the net investment income earned over the 30-day period ending on the above date and includes any fee waivers and expense reimbursements. It is an annualized rate calculated under a methodology prescribed by the Securities and Exchange Commission (SEC). Yields for other share classes will vary.

²Class A shares at maximum offering price (MOP) reflect the deduction of the up-front 4.25% sales load. ³Performance shown prior to share class Inception Date is hypothetical and is that of Class I shares (12/19/11 inception date), restated to reflect applicable service and/or 12b-1 fees. Class I-2 shares are sold at net asset value (NAV) without an initial sales charge and do not include a CDSC. Performance reflects any applicable fee waivers and expense reimbursements. If a sales charge had been deducted, the results would have been lower.

All share classes may not be available at all firms, and not all investors may be eligible for all share classes.

*There is no guarantee the Fund will achieve its investment goal.

Morningstar calculates a Morningstar Rating" based on a Morningstar Risk-Adjusted Return measure that accounts for variation in a fund's monthly performance, placing more emphasis on downward variations and rewarding consistent performance. Exchange-traded funds and open-ended mutual funds are considered a single population for comparative purposes. The top 10% of funds in each category receive five stars, the next 22.5% receive four stars, the next 35% receive two stars, and the bottom 10% receive one star. Morningstar Ratings for other share classes may have different performance characteristics. © 2024 Morningstar Investment Management, LLC. All Rights Reserved. The information contained herein: (1) is proprietary to Morningstar; (2) may not be copied or distributed; and (3) is not warranted to be accurate, complete, or timely. Neither Morningstar nor its content providers are responsible for any damages or losses arising from any use of this information. The Fund's Class I-2 shares also received a ten-year rating of 5 stars out of 171 funds, five-year rating of 4 stars out of 215 funds.

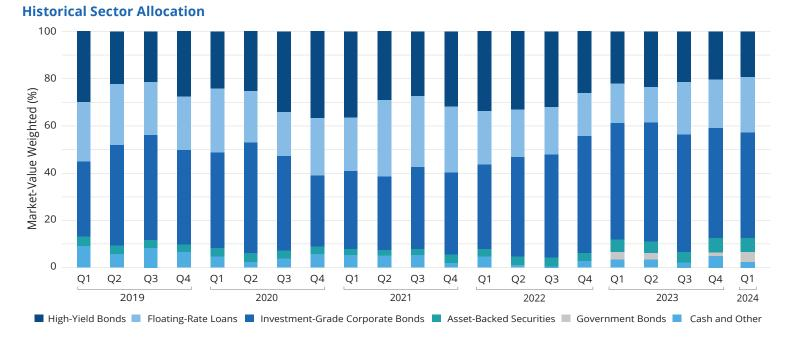
No bank guarantee • May lose value • Not FDIC insured

ARISTOTLE STRATEGIC INCOME FUND

Top 10 Issuers	Weight (%)
Government Of The United States Of America	4.05
Morgan Stanley	2.26
TransDigm Group Incorporated	2.04
Wells Fargo & Company	1.88
Goldman Sachs Group, Inc.	1.85
Bank Of America Corp	1.77
JPMorgan Chase & Co.	1.72
Kronos Inc.	1.68
Citigroup Inc.	1.66
NextEra Energy, Inc.	1.53
Total	20.43

Asset Allocation (%)		Credit Quality Alloc	ation ⁴ (%)	Fund Characteristics	;
High-Yield Bonds	19.17	AAA	6.73	Duration (Years)	3.44
Floating-Rate Loans	23.57	AA	3.47	Weighted Average	6.06
Investment-Grade	44.64	A	13.83	Maturity	0.00
Corporate Bonds	44.64	BBB	33.41	Weighted	97.20
Asset-Backed Securities	5.99	BB	12.91	Average Price⁵	
Government Bonds	4.05	В	25.63	Number of Issues	402
Cash	2.58	CCC and Below	4.01	Number of Issuers	210
Equities	0.00	Equities	0.00	Net Assets (millions)	\$2,660.0

⁴Ratings received from S&P[®], Moody's, and/or Fitch and measured on a scale that generally ranges from AAA (highest) to D (lowest) and may change over time. The higher rating is used when rating agencies rate a security differently. All ratings are converted to the equivalent S&P major rating category for purposes of the category shown. ⁵Includes bonds and floating-rate loans.



Investing involves risk. Principal loss is possible. The Fund is subject to liquidity risk (the risk that an investment may be difficult to purchase, value, and sell particularly during adverse market conditions, because there is a limited market for the investment, or there are restrictions on resale) and credit risk (the risk an issuer may be unable or unwilling to meet its financial obligations, risking default). High-yield/high-risk bonds ("junk bonds") and floating-rate loans (usually rated below investment grade) have greater risk of default than higher-rated securities/higher-quality bonds that may have a lower yield. The Fund is also subject to foreign-markets risk.

Investors should consider a fund's investment goal, risk, charges and expenses carefully before investing. The prospectus contains this and other information about the fund and can be obtained at www.aristotlefunds.com. It should be read carefully before investing.

Foreside Financial Services, LLC, distributor.

All third party trademarks belong to their respective owners.

Bloomberg US Aggregate Bond Index is composed of investment-grade US government and corporate bonds, mortgage pass-through securities, and asset-backed securities. Indexes are unmanaged and cannot be invested in directly. Further, they hold no cash and incur no expenses. **Duration** measures a fund's sensitivity to interest-rate risk where the longer a fund's duration, the more sensitive, and vice versa. **Maturity** of a debt instrument, refers to the specific period of time until final payment (principal and any applicable interest) is due.

