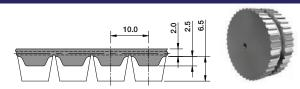
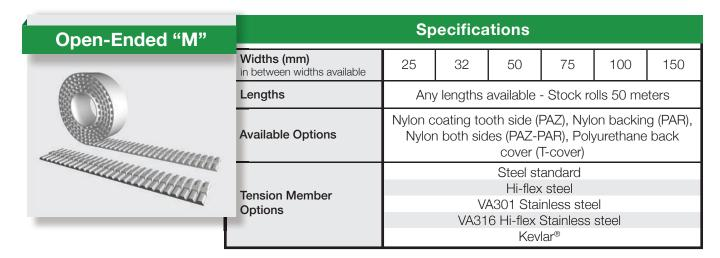
ATK10K13

M/V Self-Tracking-SERIES

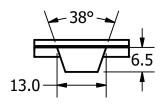




Spliced and Welded "V"	Specifications							
	Widths (mm) In between widths available	25	32	50	75	100	150	
The state of the s	Min. Joined Length (mm) Increasing in one tooth increments	400			500			
	Available Options	Nylon coating tooth side (PAZ), Nylon backing (PAR), Nylo both sides (PAZ-PAR), Polyurethane back cover (T-cover)						
	Tension Member Options	Steel standard						
		Hi-flex steel						
		VA301 Stainless steel						
		VA316 Hi-flex Stainless steel						
		Kevlar®						

Minimum Number of Pulley Teeth and Idler Diameter

Pitch (mm)	Min. # of Pulley Teeth (no back bending)	Min. # of Pulley Teeth (with back bending)	Min. Diameter of Flat Idler running on tooth side (mm)	Min. Diameter of Flat Idler running on belt back (mm)	
ATK10K13	20	25	60	120	



Ordering Example: Polyurethane Timing Belt

[WIDTH] [PITCH] / [LENGTH] [CONSTRUCTION]

0 ATK10K13 / 4000