MEDUSA MINING LIMITED

ABN: 60 099 377 849

Suite A, Level 1 1 Preston Street Como, WA 6152

PO Box 122 South Perth WA 6951

Telephone: 618-94741330 Facsimile: 618-94741342

Email: admin@medusamining.com.au Internet: www.medusamining.com.au

ANNOUNCEMENT

07 November 2019

INVESTOR PRESENTATION

(ASX: MML)

Please find attached an updated Investor Presentation that the Company will present at Medusa's Annual General Meeting at Quest South Perth Foreshore, 22 Harper Terrace, South Perth, Perth, WA, 6151 on Thursday, 07 November 2019 at 9.15am.

Outlined below are Competent Persons' Consents in relation to resource and reserve information which appears in the Investor Presentation.

JORC CODE 2012 COMPLIANCE - CONSENT OF COMPETENT PERSONS

Medusa Mining Limited

Information in this report relating to **Exploration Results** has been directed and reviewed by Mr James P Llorca and is based on information compiled by Philsaga Mining Corporation's technical personnel. Mr Llorca is a Fellow of The Australian Institute of Geoscientists (AIG), also a Fellow of the Australasian Institute of Mining and Metallurgy (AusIMM) and a Chartered Professional in Geology of the AusIMM.

Mr Llorca is Manager of Geology and Resources, and is a full-time employee of Medusa Mining Ltd, and has sufficient experience which is relevant to the styles of mineralisation and type of deposits under consideration and to the activities for which he is undertaking to qualify as a "Competent Person" as defined in the 2012 Edition of the "Australasian Code for Reporting of Exploration Results, Mineral Resources and Ore Reserves". Mr Llorca consents to the inclusion in the report of the matters based on his information in the form and context in which it appears.

Carras Mining Pty Ltd

The Information in this report relating to **Ore Reserves** is based on information compiled by Dr Spero Carras of Carras Mining Pty Ltd. Dr Carras is a Fellow of the Australasian Institute of Mining & Metallurgy and has 30 years of experience which is relevant to the style of mineralisation and type of deposit under consideration and to the activity which he is undertaking to qualify as a Competent Person as defined in the 2012 Edition of the "Australasian Code for Reporting of Exploration Results, Mineral Resources and Ore Reserves". Dr Carras consents to the inclusion in the report of the matters based on his information in the form and context in which it appears.



Annual General Meeting Building on a strong base November 2019



MEDUSA

Medusa Mining Limited

Gold producer focused on growth in the Asia Pacific Region

ASX: MML

Important notice



This presentation contains only a brief overview of Medusa Mining Limited and its associated entities ("Medusa") and their respective activities and operations. The contents of this presentation (including matters relating to the geology of Medusa's projects), may rely on various assumptions and subjective interpretations which are not possible to detail in this presentation and which have not been subject to any independent verification.

This presentation contains a number of forward-looking statements, including the statements relating to anticipated production tonnages, grades and future drilling results. Such forward-looking statements are necessarily based upon a number of estimates and assumptions that, whilst considered reasonable by Medusa, may be subject to significant technical, business, economic, competitive, political and social uncertainties and contingencies and involve known and unknown risks and uncertainties that could cause actual events or results to differ materially from estimated or anticipated events or results reflected in such forward-looking statements. Except to the extent required by applicable law, Medusa disclaims any intent or obligation to update publicly any forward-looking statements, whether as a result of new information, future events or results or otherwise. The words "believe", "expect", "anticipate", "indicate", "contemplate", "target", "plan", "intends", "continue", "budget", "estimate", "may", "will", "schedule" and other similar expressions identify forward-looking statements. All forward-looking statements made in this presentation are qualified by the foregoing cautionary statements. Investors are cautioned that forward-looking statements are not guarantees of future performance and accordingly investors are cautioned not to put undue reliance on forward-looking statements due to the inherent uncertainty therein. Medusa does not warrant the accuracy, currency or completeness of the information with respect to forward-looking statements contained in this presentation, nor the future performance of Medusa.

To the maximum extent permitted by law, Medusa and its officers, employees and advisers are not liable for any loss or damage (including, without limitation, any direct, indirect or consequential loss or damage) suffered by any person directly or indirectly as a result of relying on this presentation or otherwise in connection with it.

This presentation is not intended to be an offer for subscription, invitation, solicitation or recommendation with respect to securities in Medusa in any jurisdiction including the United States. No securities in Medusa have been nor will be registered under the US Securities Act of 1933,(USA) as amended. This presentation does not constitute an advertisement for an offer or proposed offer of securities under Australian law, US law or any other law and is for general information purposes only.

The information contained in this presentation is not a substitute for detailed investigation or analysis of any particular issue and has been prepared without consideration of your objectives and needs and financial position. Current and potential investors and shareholders should seek independent advice before making any investment decision in regard to Medusa or its activities.

JORC CODE 2012 COMPLIANCE - CONSENT OF COMPETENT PERSONS

Information in this report relating to Exploration Results is based on, and fairly represents, information and supporting documentation reviewed by Mr James Llorca and compiled by Philsaga Mining Corporation's Co-O mine site technical personnel. Mr James Llorca is a member of The Australian Institute of Geoscientists and the Australasian Institute of Mining and Metallurgy. Mr Llorca is an full-time employee of Medusa Mining Ltd and has sufficient experience, which is relevant to the style of mineralisation and type of deposits under consideration, and to the activity which they are undertaking, to qualify as a "Competent Person" as defined in the 2012 Edition of the "Australasian Code for Reporting of Exploration Results, Mineral Resources and Ore Reserves". Mr Llorca consents to the inclusion in the report of the matters based on his information in the form and context in which it appears.

The Information in this report relating to Ore Reserves is based on, and fairly represents, information and supporting documentation compiled by Dr Spero Carras of Carras Mining Pty Ltd. Dr Carras is a Fellow of the Australasian Institute of Mining & Metallurgy and has 30 years of experience which is relevant to the style of mineralisation and type of deposit under consideration and to the activity which he is undertaking to qualify as a Competent Person as defined in the 2012 Edition of the "Australasian Code for Reporting of Exploration Results, Mineral Resources and Ore Reserves". Dr Carras consents to the inclusion in the report of the matters based on his information in the form and context in which it appears.

Company overview



Operator of the high-grade Co-O Gold Mine

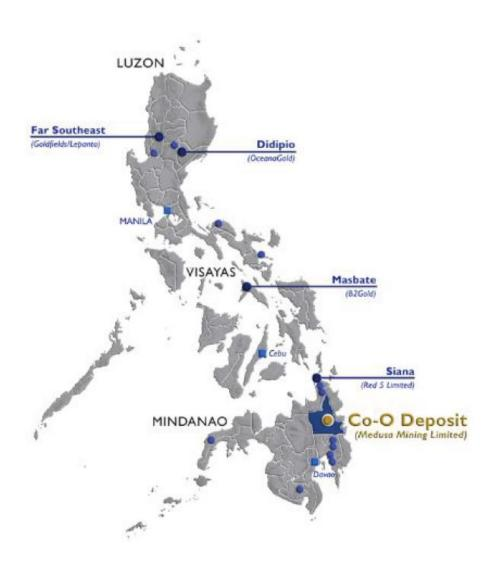
- Unhedged, high grade gold producer
- Consistent production with ~900koz produced in the past decade
- FY20 guidance: 95 105koz at AISC of US\$1,025 US\$1,125/oz
- Supportive community and local workforce with low turnover

Sharp focus on improving operating performance

- Optimisation of additional hoisting capacity following completion of E15 Shaft late 2018
- Mill operating at <60% of utilisation provides significant scope for processing satellite feed to lower unit costs and improve returns
- Potential mine life expansion from regional targets and further extensions of the high-grade Co-O system at depth

Asset diversification for the right opportunity

 Seeking to leverage expertise in exploring epithermal gold deposits, underground narrow vein mining and operating in the Asia Pacific

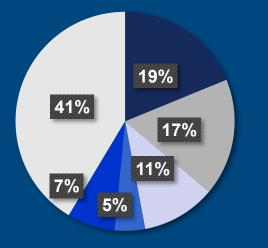


Corporate snapshot

Board and Management

Andrew Teo	Chairman
Raul Villanueva	Executive Director
Roy Daniel	Non-Executive Director
David McGowan	Chief Executive Officer
Peter Alphonso	CFO/Company Secretary
James P. Llorca	GM Geology and Resources
Stuart Ellison	GM Operations and Projects
Patrick Chang	Corporate Development Officer

Ownership



■ Institutional - UK
Institutional - US
Institutional - Australia
Institutional - HK
Institutional - Other
■ Retail



Capital structure

Shares on issue	207.8M
Share price (at 1 st Nov)	A\$0.76
Market capitalisation	A\$157.9M
Cash and bullion (at 30 Sep)	US\$31.1M
Short term debt (at 30 Sep)	US\$7.0M
Enterprise value	A\$123.0M
Hedging	Nil

O Co-O Location	Philippines
FY19 Production	103.3koz
\$ FY19 AISC	US\$1,045/oz
FY20 Production Guidance	95-105koz
FY20 AISC Guidance	US\$1,025-1,125/oz
Mineral Resources (Co-O)	890koz @ 10.4g/t Au
Cre Reserves	350koz @ 6.9g/t Au

FY2019 Financial Results



US\$129.6M US\$36.5M US\$0.176 Revenue Earnings per share **NPAT** US\$1,259/oz **US\$23.4M US\$51.4M** Average gold price **Cash and Gold EBITDA** achieved from the sale of 102,500 ounces of gold for FY19

Other recent developments



Mineral Resource and Ore Reserve upgrade (as at 31 Dec 2018)



Operational and financial improvements

- Outperformed original FY19 cost and production guidance
- Final commissioning of E15 service shaft late November 2018
- Ore / waste hoisting capacity improved on L8
- Cash build of US\$16.5M in the nine months to September 2019

Near mine exploration

- Maiden Mineral Resource declared on Royal Crowne Vein
- Excellent potential for further growth
- Follow up program being planned

Leadership changes

- David McGowan (previously COO) appointed CEO in Mar 2019
- Stuart Ellison (ex-Sandfire) appointed GM Operations and Projects in August 2019

Production: Year On Year



Description	Unit	2018-19	2017-18		Sep 2019 Quarter
Ore mined	WMT	606,675	550,400		167,767
Ore milled	DMT	544,601	494,989	1	151,224
Head grade	g/t	6.28	6.33		5.93
Recovery	%	94.7%	94.7%	1	95.2%
Gold produced	ounces	103,307	95,705		27,515
Gold sold	ounces	99,013	96,056		26,689
U/G development	metres	29,890	25,944		9,517
Cash costs ^(*)	US\$/oz	\$546	\$562		\$613
All-In-Sustaining-Costs	US\$/oz	\$1,045	\$1,083		\$997
Average gold price received	US\$/oz	\$1,264	\$1,293		\$1,484
Cash & cash equivalent	US\$M	23.4	15.1		31.1

(*) Net of capitalized development costs and includes royalties and local business taxes.

- □ More consistent operational performance.
- □ Improved tonnes.
- □ Continued good processing performance.



Gold production statistics

Description	Unit	Sep 2018 Quarter	Dec 2018 Quarter	Mar 2019 Quarter	Jun 2019 Quarter	Sep 2019 Quarter
Ore mined	WMT	145,761	137,982	160,651	162,282	167,767
Ore milled	DMT	133,209	124,623	142,703	144,066	151,224
Head grade	g/t	5.97	6.11	6.98	6.04	5.93
Recovery	%	94.5%	94.5%	94.7%	95.3%	95.2%
Gold produced	ounces	24,177	23,120	29,858	26,151	27,515
Gold sold	ounces	23,818	24,160	28,600	26,627	26,685
U/G development	metres	7,898	6,920	7,293	7,778	9,517
Cash costs ^(*)	US\$/ounce	\$549	\$567	\$510	\$566	\$613
All-In Sustaining Costs	US\$/ounce	\$1,126	\$1,156	\$939	\$995	\$997
Average gold price received	US\$/ounce	\$1,206	\$1,231	\$1,303	\$1,305	\$1,491
Cash & cash equivalent	US\$M	\$11.8M	\$14.6M	\$19.7M	\$23.4M	\$31.1M

(*) Net of capitalised development costs and includes royalties and local business taxes.

Consistent mill performance

Consistently high gold recoveries

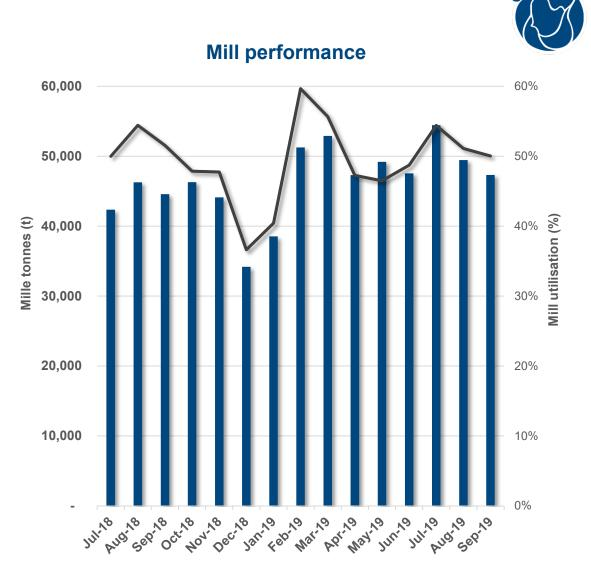
 Averaged 95.2% recovery in September quarter 2019 and 94.7% across FY19

Mill constrained by mine productivity

- Mill operating at <60% of utilisation provides significant scope for processing additional feed to lower unit costs and improve returns
- Ongoing optimisation of additional hoisting capacity installed in late 2018 has resulted in improvement in milled tonnes

Investing in potential satellite deposits

 Additional potential satellite ore sources being actively explored (e.g. Royal Crowne Vein)



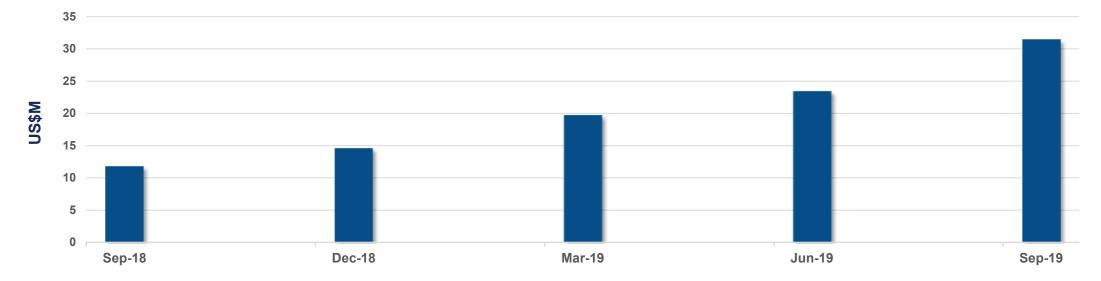
Ore milled — Utilisation

Improving financial position



Revenues of US\$129.6M compared to US\$124.6M for the previous year – an increase of 4%

- ✓ US\$31.1M cash and cash equivalent in gold at 30 September 2019
- ✓ EBITDA of US\$51.4M compared to EBITDA of (US\$25.3M) for FY19 which included asset impairment losses of US\$81.1M

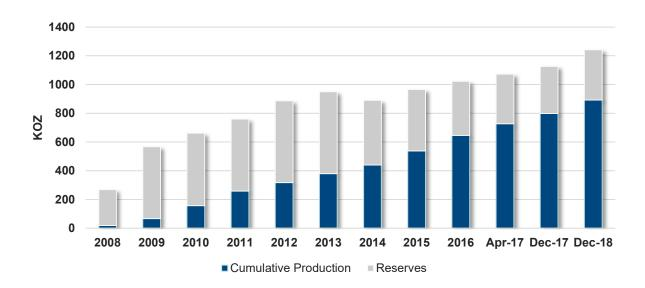


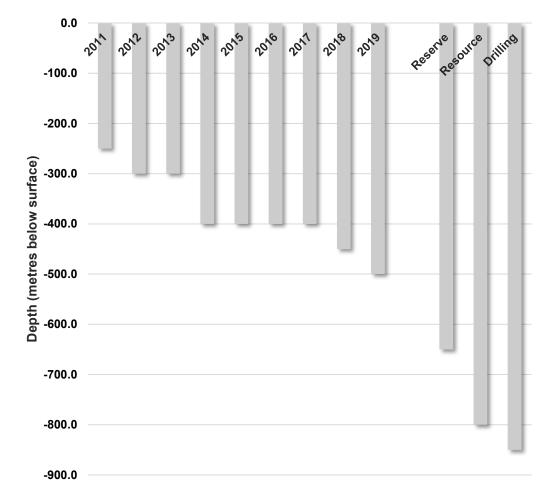
Cash and gold

Resource Reserve additions (after mine depletion)



	Tonnes (Mt)	Au (g/t)	Au (koz)
December 2017 Resource	2.53	10.65	865
December 2018 Resource	2.66	10.41	890
Variance	+5.1%	-2.3%	+2.8%
December 2017 Reserve	1.52	6.69	327
December 2018 Reserve	1.58	6.86	350
Variance	+4.2%	+2.5%	+7.0%

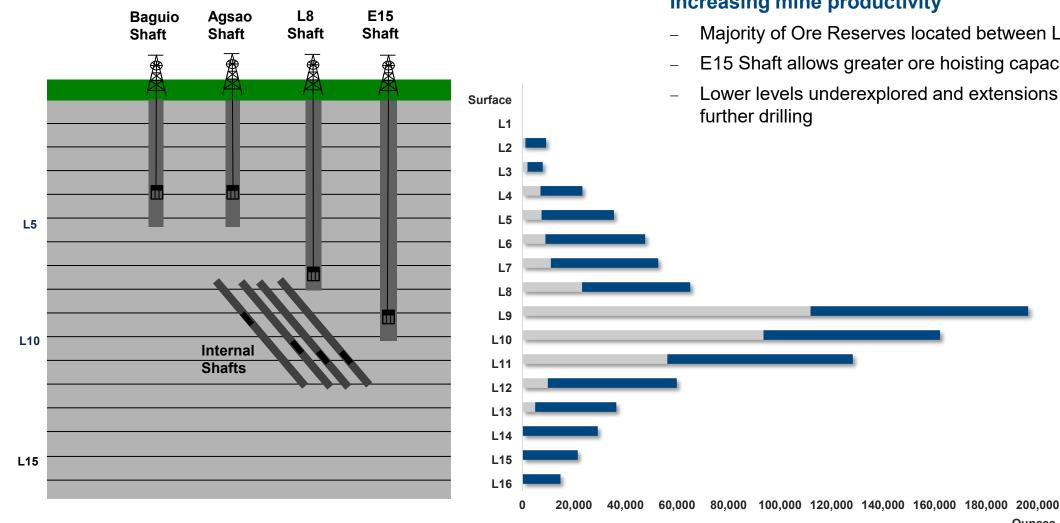




Open at depth

Co-O Resource/Reserve distribution and infrastructure





Increasing mine productivity

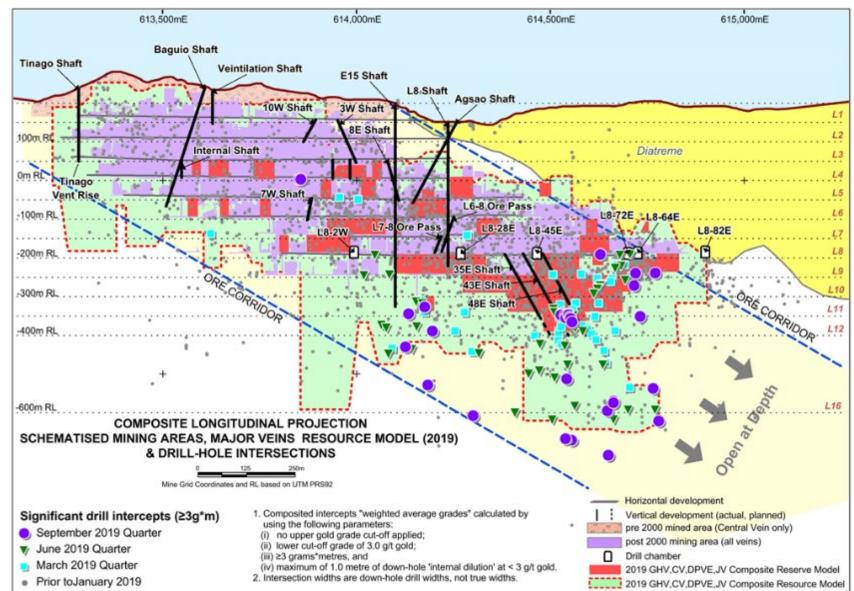
- Majority of Ore Reserves located between L8 and L11
- E15 Shaft allows greater ore hoisting capacity from L8 Shaft
- Lower levels underexplored and extensions expected from

Ounces

Reserves Resources

Co-O Resource





Continued Exploration

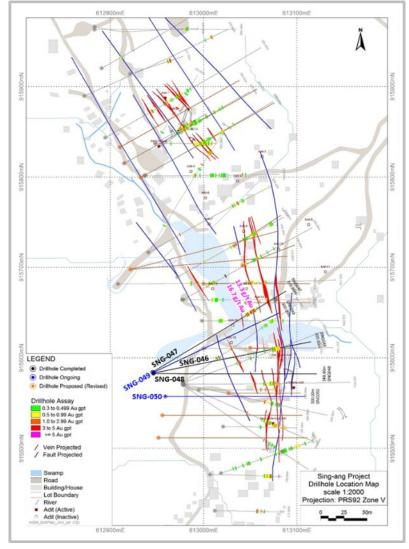
- Resource to level 16
- Drilling continues to intersect structures with grade at depth
- Lower levels underexplored and extensions expected from further drilling
- Potential still open down plunge

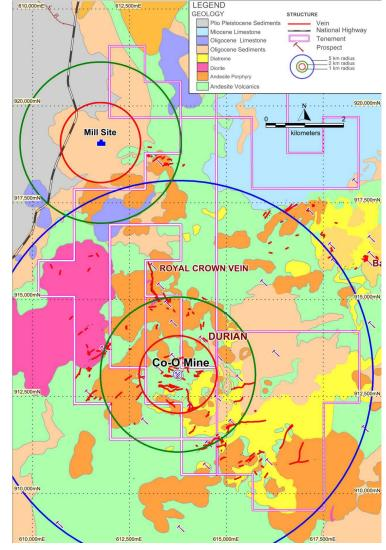
Royal Crowne Vein discovery



Potential satellite feed source

- Inferred Resource of 311kt @ 5.0g/t Au for 50.3koz declared in April 2019
- Located ~3km from Co-O mill
- Open at depth and down plunge
- High-grade deposit located within 150m of surface
- Phase three ~5,000m infill and extensional drill program underway, assay pending









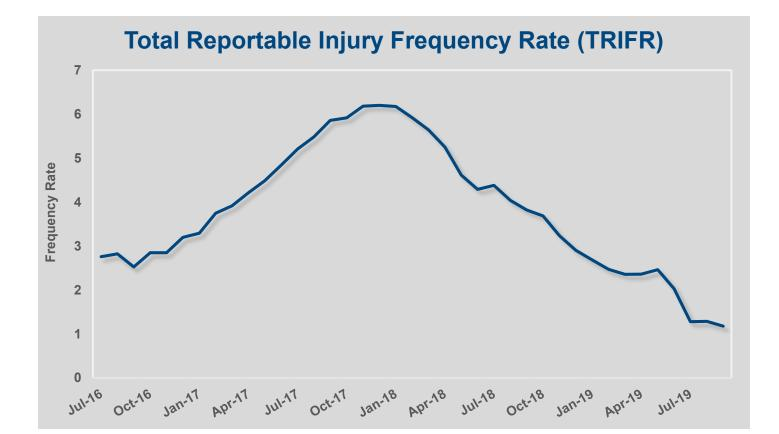
Enhancing employee safety awareness and promoting a safety conscious culture



TRIFR gradually improving



2018 Safest Mineral Processing Award (Extraction Category)



Community Relations

\bigcirc

Comprehensive community relations programs

- Philsaga High School
 - ~1,400 students
 - 50 teachers and staff
- Philsaga Hospital
 - 15-bed capacity
 - Servicing ~80 patients per day
- Livelihood projects
 - Agricultural projects, bakery, fish farm
 - Business management training
 - Typically selected after consultation with local stakeholders
- Water filtration / supply / delivery
- Adopt-a-school programs
- Community infrastructure projects
- Scholarship programs
 - ~40 students









Investment proposition



✓ Solid operational foundation

- Outperformed FY19 guidance
- FY20 guidance of 95koz-105koz at an AISC of US\$1,025 – US\$1,125/oz
- High grade, potentially long life asset

Improving financial performance

- Cash build of US\$16.5M in the nine months to September 2019
- FY19 average achieved gold price of US\$1,259/oz is ~US\$250/oz below current spot

Excellent organic growth opportunities

- Underutilised processing facility
- Advancing near mine regional targets
- Co-O depth extension



Contact

Suite A, Level 1, 1 Preston St Como, WA 6152 Australia

 Telephone:
 +61 8 9474 1330

 Facsimile:
 +61 8 9474 1342

 Email:
 admin@medusamining.com.au

www.medusamining.com.au

ASX: MML



