

BRAND GUIDE

glekel'

Industry	Location	Year
Dental	USA & Mexico	2022

ABOUT THE PROJECT

Mexico Dental is a dental clinic in Mexico that helps U.S. citizens get quality, reliable and affordable treatment.

Scope of work

logotype, brand mark, colors, typography, graphic elements, image guide, social media templates

01 LOGOTYPE 02 COLOR PALETTE 03 TYPOGRAPHY 04 GRAPHIC ELEMENTS

01 LOGOTYPE

MAIN LOGO

The primary logo is the main graphic that represents your business and is used most often



COLOR COMBINATION

Each brand logo lockup has several colour variations for use on different background types, tones, and colours.

When in doubt, use the most legible version of the logo for the available background.

For printed executions, special care should be given to ensure logo legibility on the final media or material used.





purple background

blue background





SAFE AREA

A 'clear zone' is defined around the logo to help maintain balance and clarity.

Within the Blue Road logo, the width of the 'R' is used to determine the minimum amount of space between the logo and other graphic elements, type or margins.



02 COLOR PALETTE

COLOR PALETTE

Фирменный цвет — яркий фиолетовый. Остальные цвета служат как дополнение к фиолетовому.

#AABØB8

#6B35F7 #121212 #FFFFFF #EFF0F4

03 TYPOGRAPHY

PRIMARY FONT

The main font for DM Sans headers

BARLOW

Weights:	Example:	
	Aa Bb Cc Dd Ee Ff Gg Hh Ii Jj Kk LI	
Black	Mm Nn Oo Pp Qq R Ss Tt Uu Vv Ww	
	Xx Yy Zz 12 3 4 5 6 7 8 9 0	
	Aa Bb Cc Dd Ee Ff Gg Hh Ii Jj Kk LI	
Bold	Mm Nn Oo Pp Qq R Ss Tt Uu Vv Ww	
	Xx Yy Zz 12 3 4 5 6 7 8 9 0	
	Aa Bb Cc Dd Ee Ff Gg Hh Ii Jj Kk Ll	
Medium	Mm Nn Oo Pp Qq R Ss Tt Uu Vv Ww	
	Xx Yy Zz 12 3 4 5 6 7 8 9 0	
	Aa Bb Cc Dd Ee Ff Gg Hh Ii Jj Kk Ll	
Regular	Mm Nn Oo Pp Qq R Ss Tt Uu Vv Ww	
	Xx Yy Zz 12 3 4 5 6 7 8 9 0	
	A a Ph Ca Dd Ea Ef Ca Hh Ii Ii Kk I I	
I to let	Aa Bb Cc Dd Ee Ff Gg Hh Ii Jj Kk Ll	
Light	Mm Nn Oo Pp Qq R Ss Tt Uu Vv Ww	
	Xx Yy Zz 1 2 3 4 5 6 7 8 9 0	

SECONDARY FONT

The main font for Hind typewriter



Weights:	Example:
	Aa Bb Cc Dd Ee Ff Gg Hh Ii Jj Kk Ll
Black	Mm Nn Oo Pp Qq R Ss Tt Uu Vv Ww
	Xx Yy Zz 1 2 3 4 5 6 7 8 9 0
	Aa Bb Cc Dd Ee Ff Gg Hh Ii Jj Kk Ll
Bold	Mm Nn Oo Pp Qq R Ss Tt Uu Vv Ww
	Xx Yy Zz 1 2 3 4 5 6 7 8 9 0
	Aa Bb Cc Dd Ee Ff Gg Hh Ii Jj Kk Ll
Medium	Mm Nn Oo Pp Qq R Ss Tt Uu Vv Ww
	Xx Yy Zz 1 2 3 4 5 6 7 8 9 0
	Aa Bb Cc Dd Ee Ff Gg Hh Ii Jj Kk Ll
Regular	Mm Nn Oo Pp Qq R Ss Tt Uu Vv Ww
	Xx Yy Zz 1 2 3 4 5 6 7 8 9 0
	Aa Bb Cc Dd Ee Ff Gg Hh Ii Jj Kk Ll
Light	Mm Nn Oo Pp Qq R Ss Tt Uu Vv Ww
	Xx Yy Zz 1 2 3 4 5 6 7 8 9 0

COLOR COMBINATION

The main color combination of how you can use text on the background






Aa Bb Cc Dd Ee Ff Gg Hh Ii Jj Kk Ll Mm Nn Oo Pp Qq R Ss Tt Uu Vv Ww Xx Yy Zz 1 2 3 4 5 6 7 8 9 0

Aa Bb Cc Dd Ee Ff Gg Hh Ii Jj Kk Ll Mm Nn Oo Pp Qq R Ss Tt Uu Vv Ww Xx Yy Zz 1 2 3 4 5 6 7 8 9 0

Aa Bb Cc Dd Ee Ff Gg Hh Ii Jj Kk Ll Mm Nn Oo Pp Qq R Ss Tt Uu Vv Ww Xx Yy Zz 12 3 4 5 6 7 8 9 0

04 PATTERN



BUSINESS CARDS

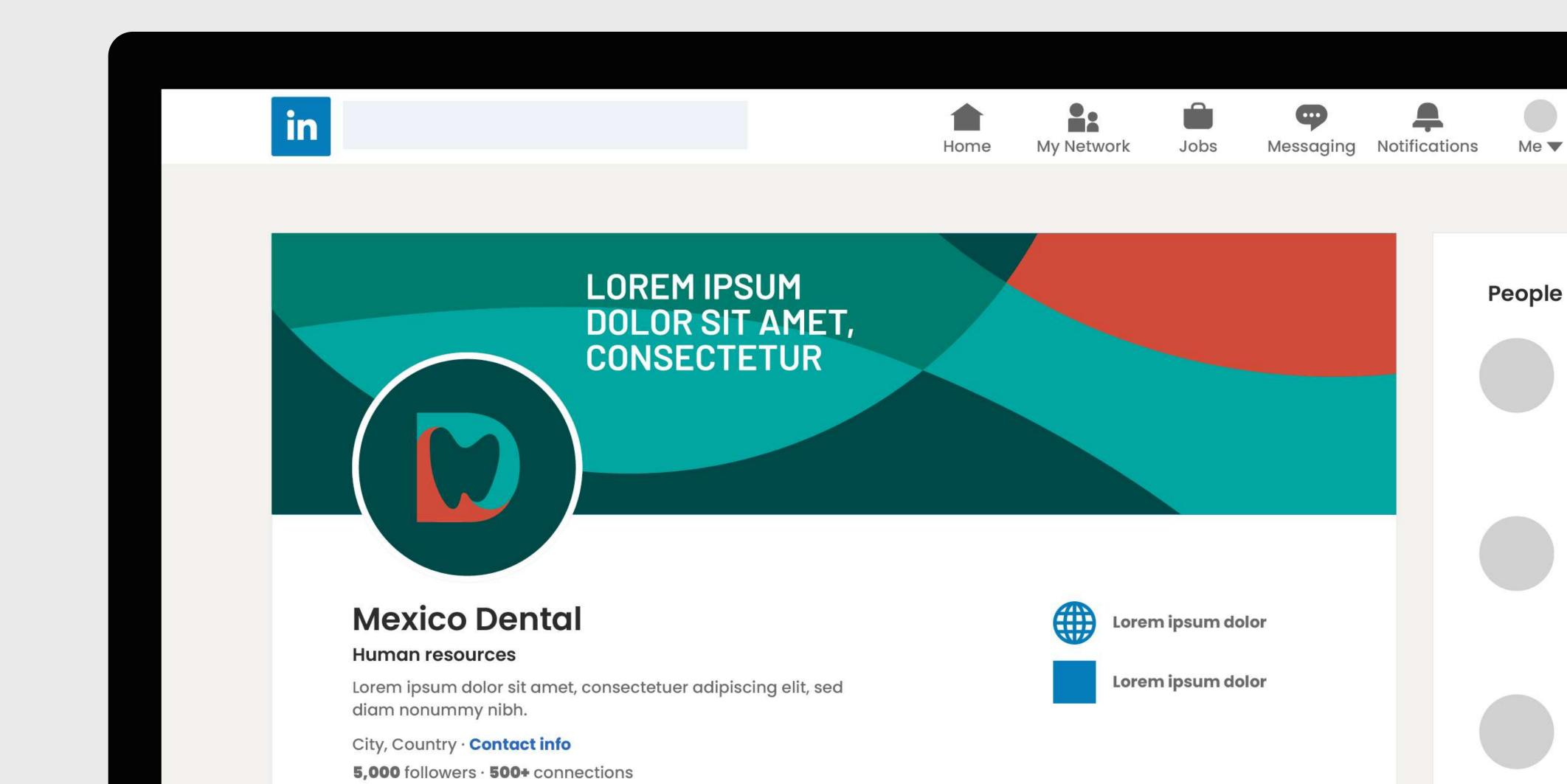




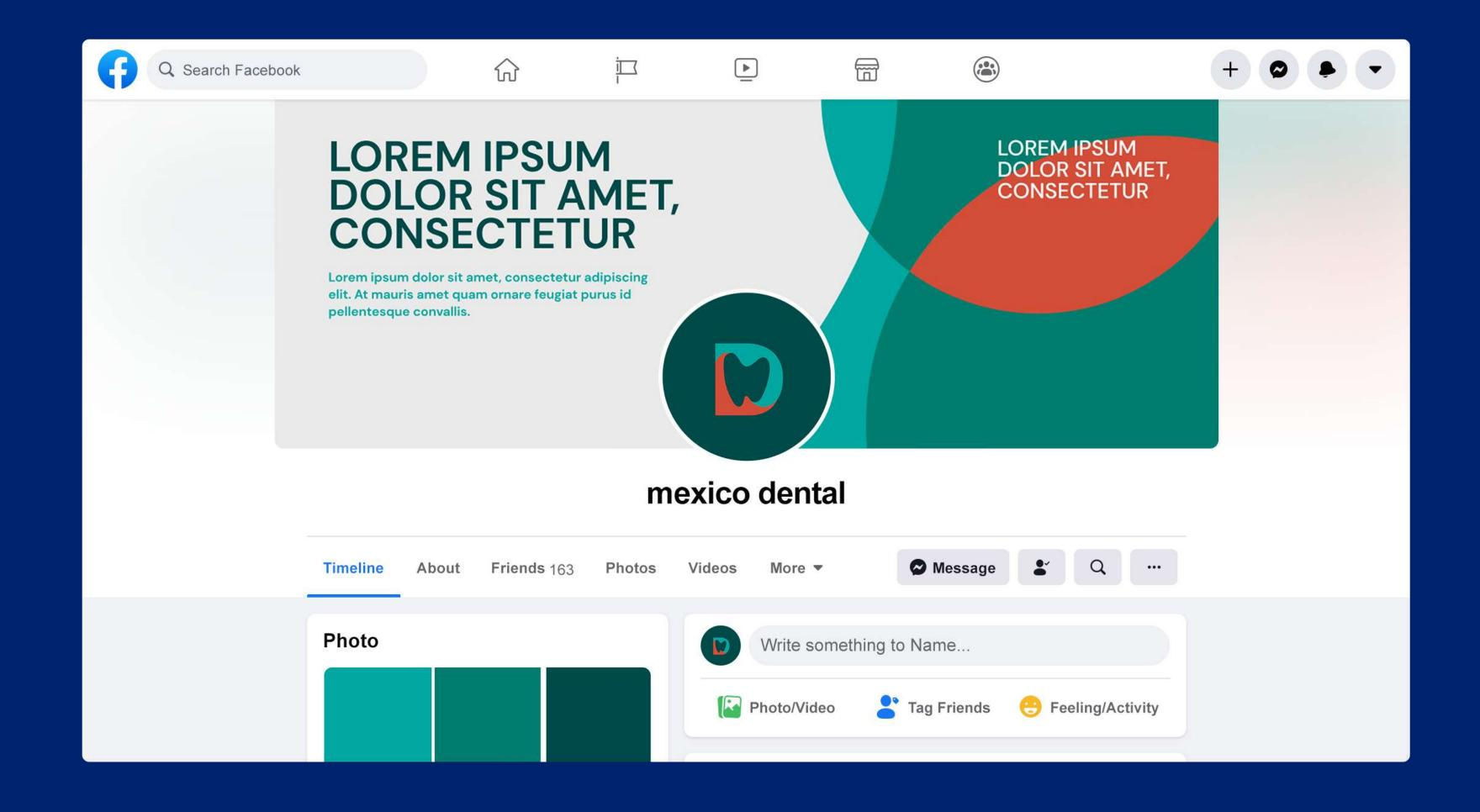




COVER LINKEDIN

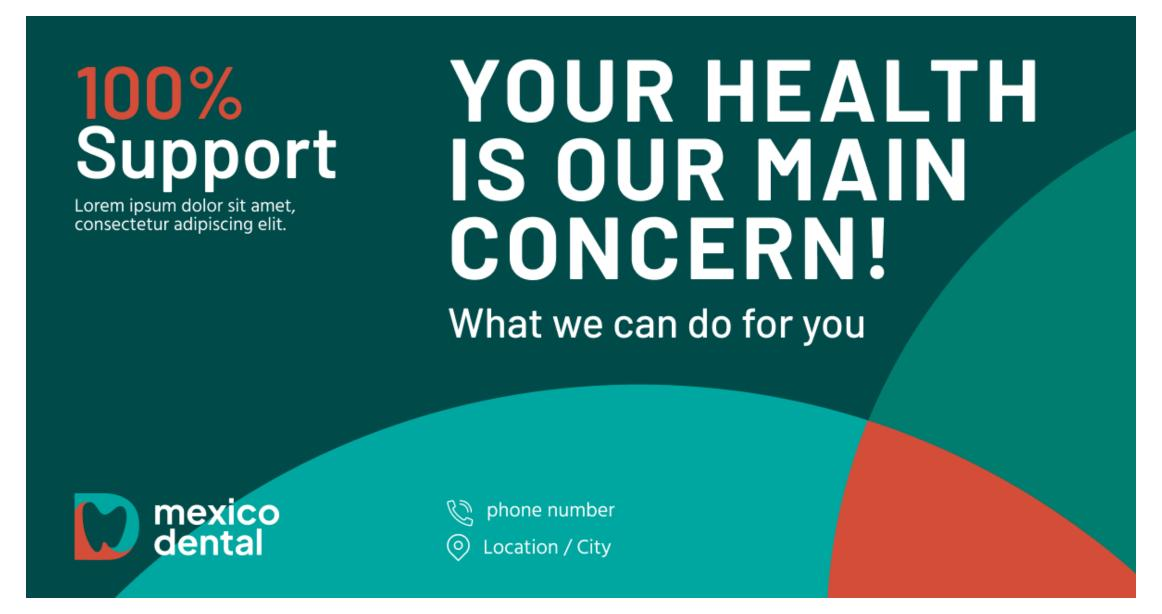


COVER FACEBOOK



TEMPLATE BANNER 1200 X 628









VISUAL GUJE


IMAGE USE GUIDELINES

It is recommended to choose modern and high quality images. Portraits should look stylish with neutral clean backgrounds. Dentistry materials and processes should be neutral, clean and gentle


All images with people should be with realistic emotions, not staging. It is better to use a calm, soft palette, not bright with colorful aggressive shades. The idea is to show healthy people in their everyday life with real emotions, smile, laughing or doing their everyday routine.

Ask yourself - how healthy and beautiful smiles change people's lives? Why should people care about their teeth?

You can add some lifestyle images too, like food recipes, daily healthy routine, etc.









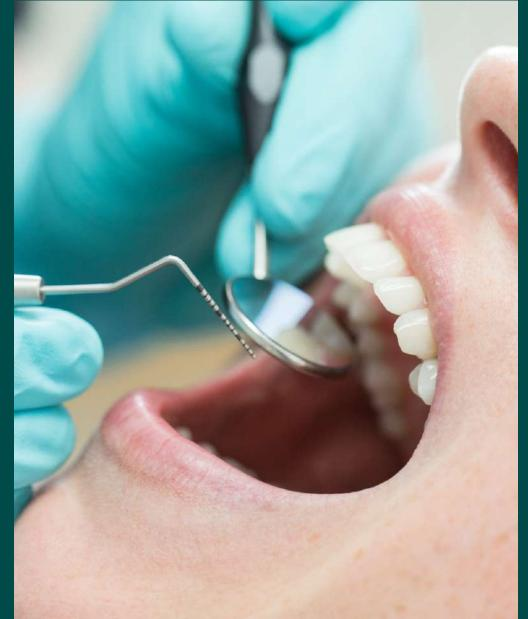


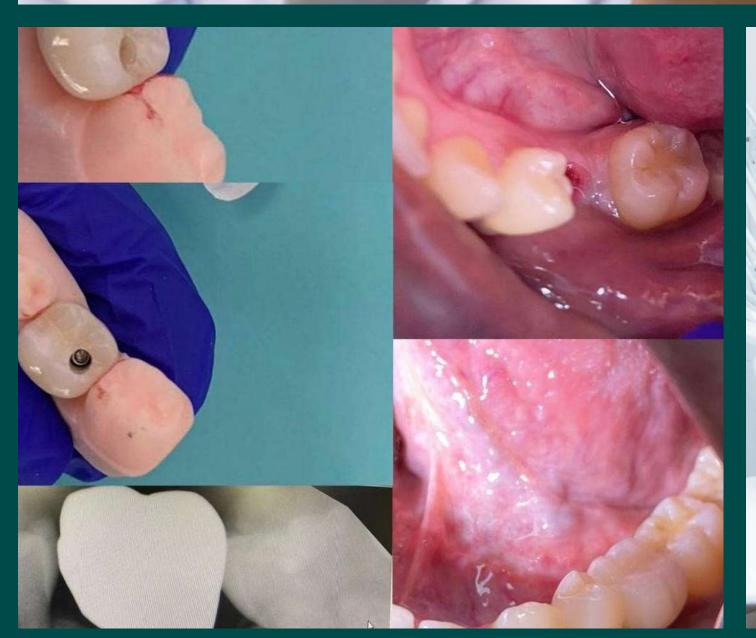
INAPPROPRIATE CHOICE OF IMAGES

It is forbidden to use cliche stock photos with fake emotions, surgeries images, photos with blood or illness. People should not wear oldfashioned clothes and pose for photos.

Photos should not be overloaded with details and should be without any additional filters and overretouchered











INSTAGRAM TEMPLATES

TEXT & COLOR BACKGROUND

Use this option with a color clean background with text when you need to add only simple thoughts, notes or important topics. This minimalistic style will help to avoid overloading with detail in your social media feed. Also it attracts the attention to the main message

FLUORIDE & DECAY PREVENTION

Patient Education

Our Services

COSMETIC PROCEDURES

Lorem ipsum dolor sit amet, consectetur dipiscing elit. Senectus semper a curabitur

HOW TO FLOSS YOUR TEETH

Patient Education

HOW TO FLOSS YOUR TEETH

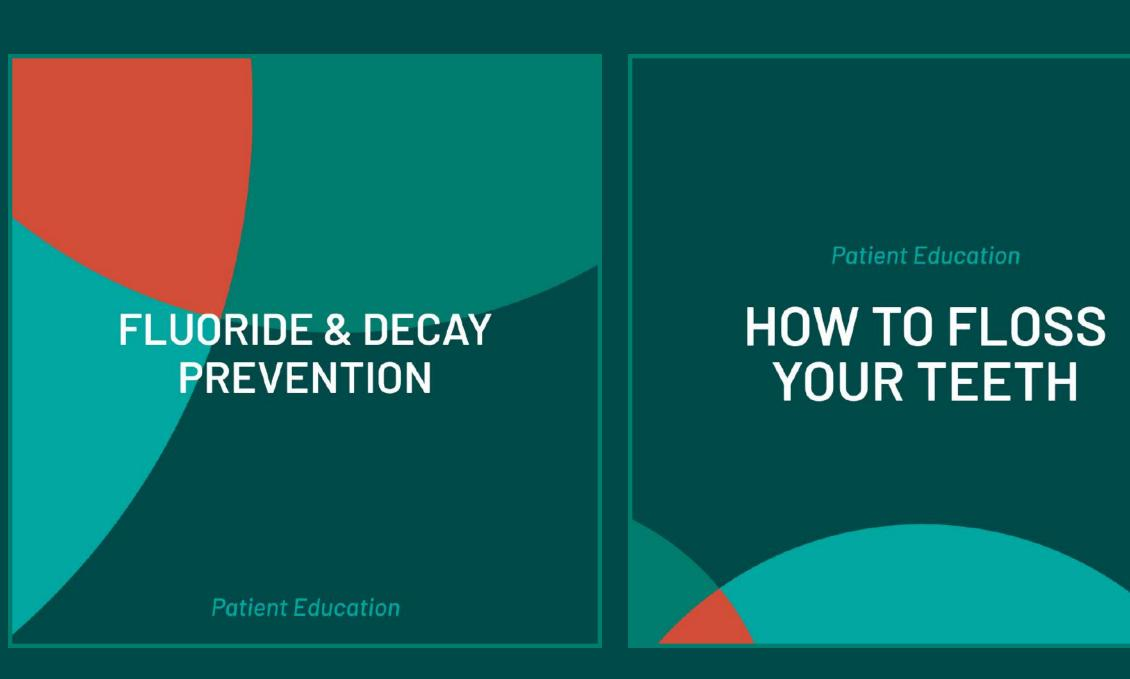
Patient Education

Option 1 Option 2 Option 3 Option 4

TEXT & GRAPHIC ELEMENTS

This option consists of branding graphic elements. It is catchy and colorful. You can use it for important messages and topics, as we can do with the option 1

We have created a few examples for usage, but you can create your own templates with similar patterns to get the best result.



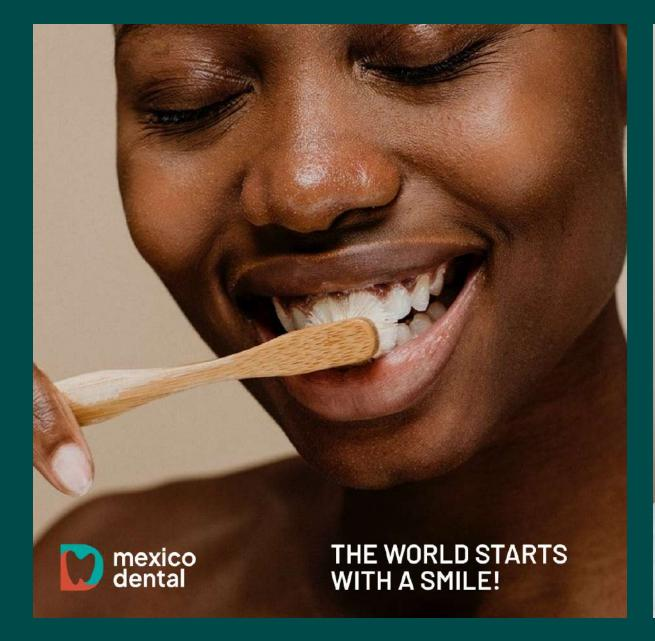


Option 1 Option 2 Option 3

TEXT & PHOTO BACKGROUND

You can use any image as a background with text elements. The text's position can be flexible, depending on the picture

Also, optional you can add other elements, like a logotype







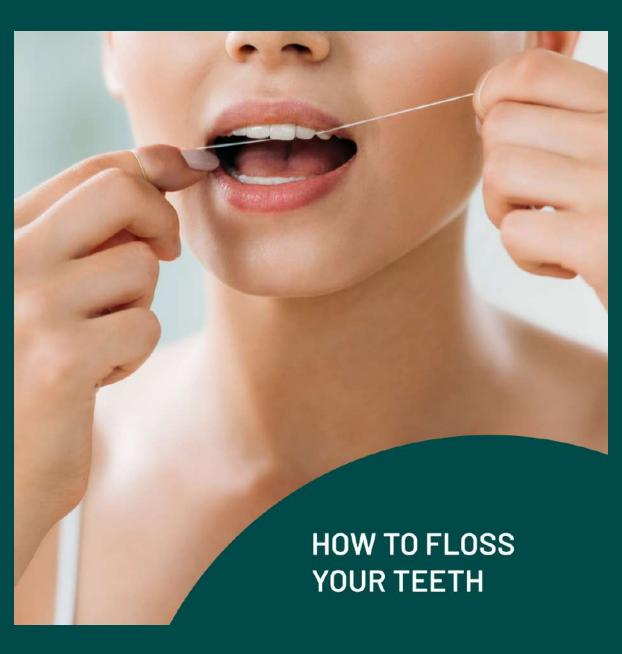
TEXT & PHOTO & GRAPHIC ELEMENTS

You can combine all available elements to get bright and unusual banners. Here you can use simple images for background and images without background with graphic elements.

But be careful! Don't use these examples too much to don't get a too bright Instagram grid.







Option 1 Option 2 Option 3

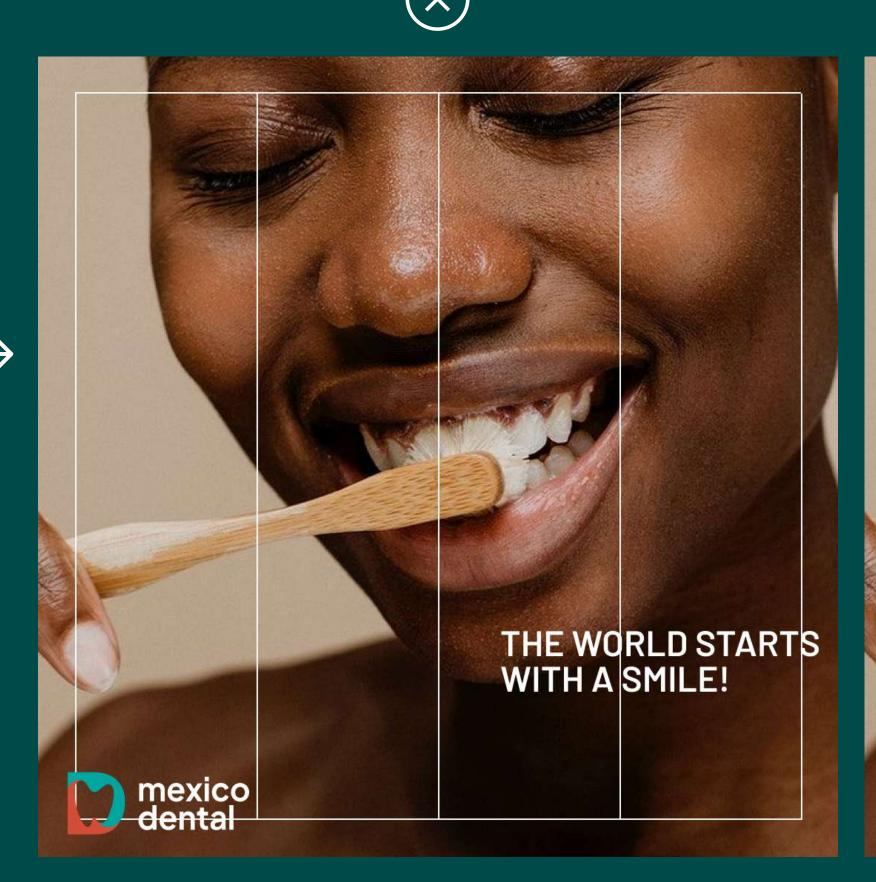
GRID SYSTEM


COLUMNS AND SAFE AREA

If possible, try to save the geometric position of the elements to get simple and balanced design layouts.



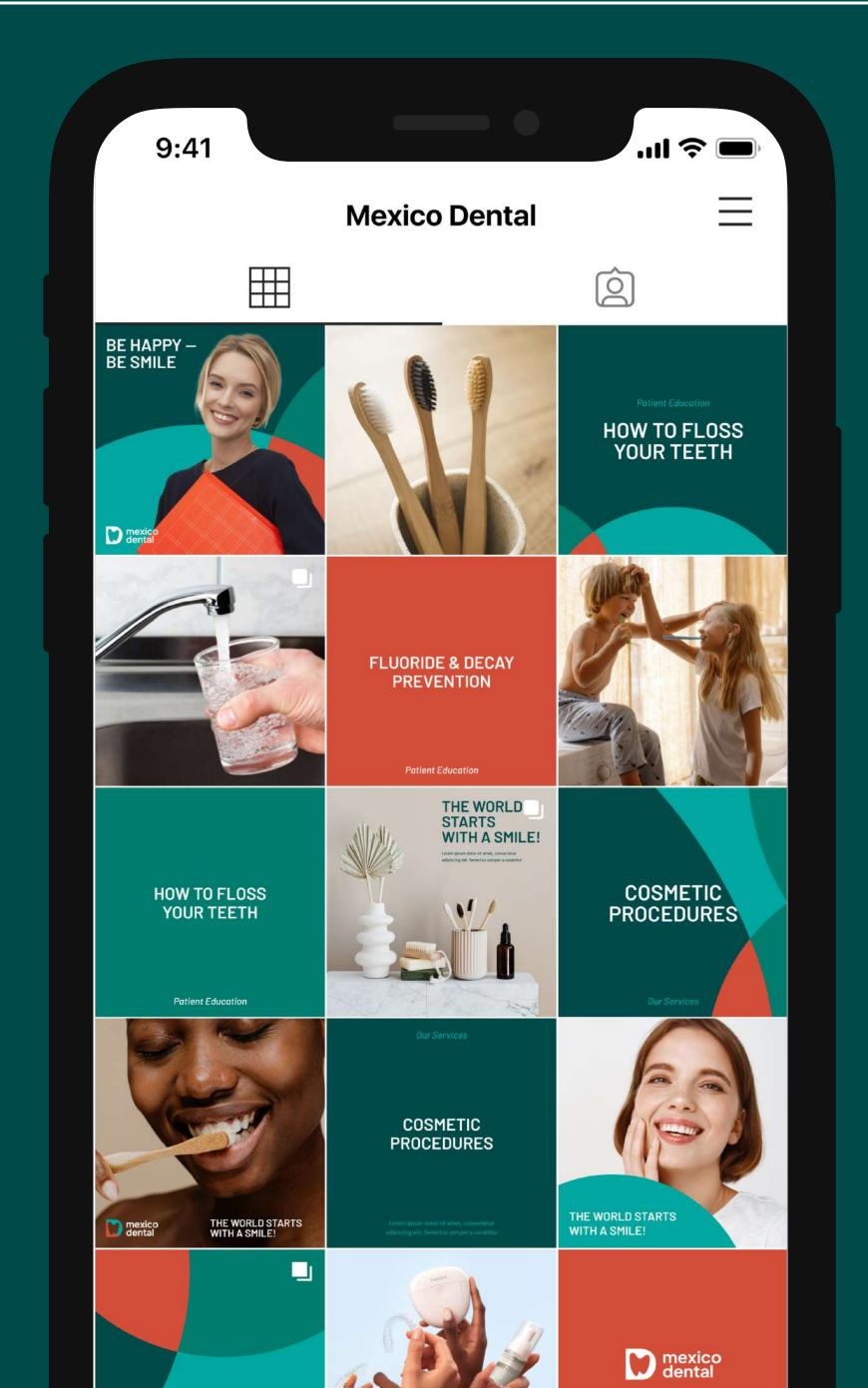
Grid example

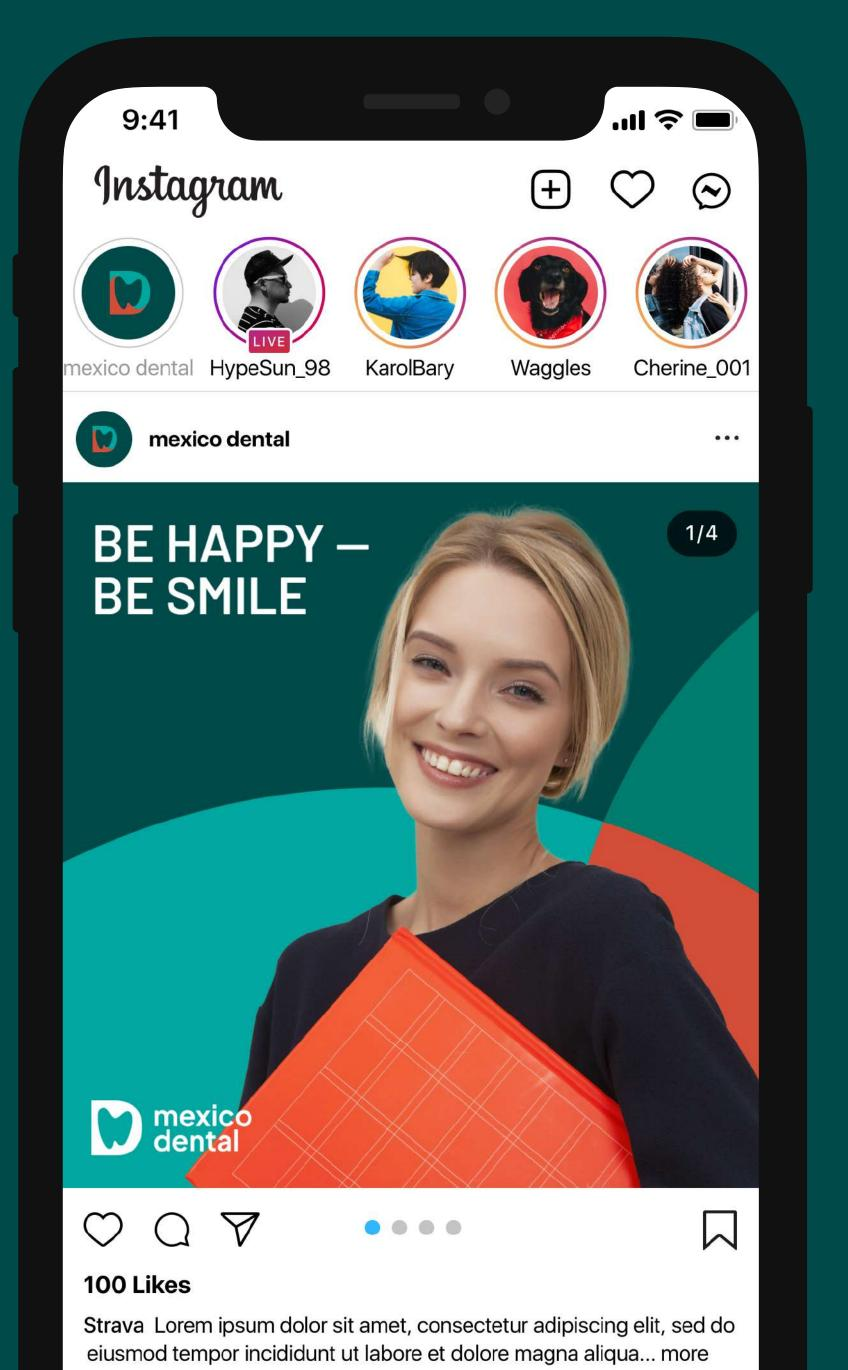




Bad usage Good usage

VISUALIZATION EXAMPLE OF USAGE

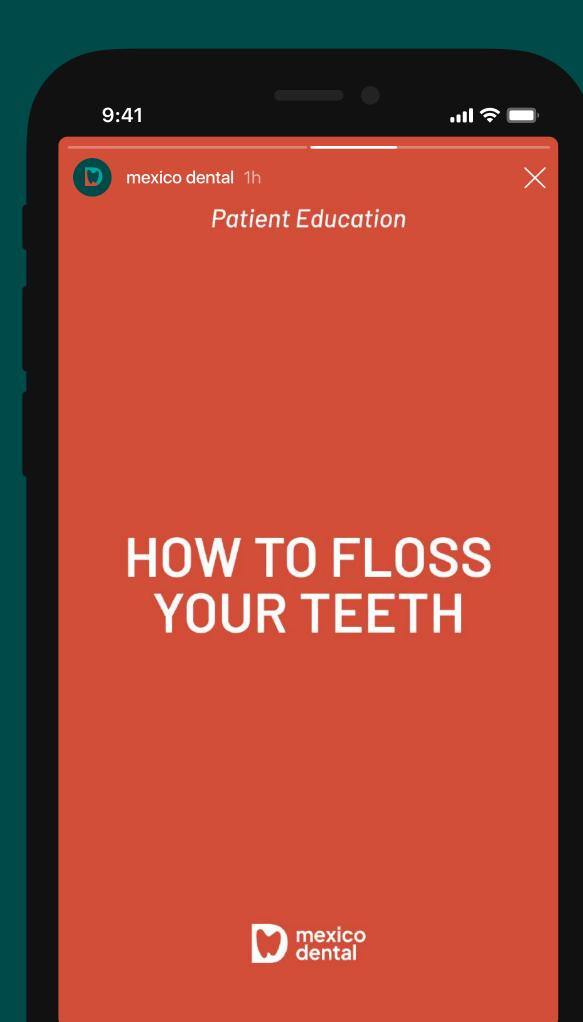





1080X1920

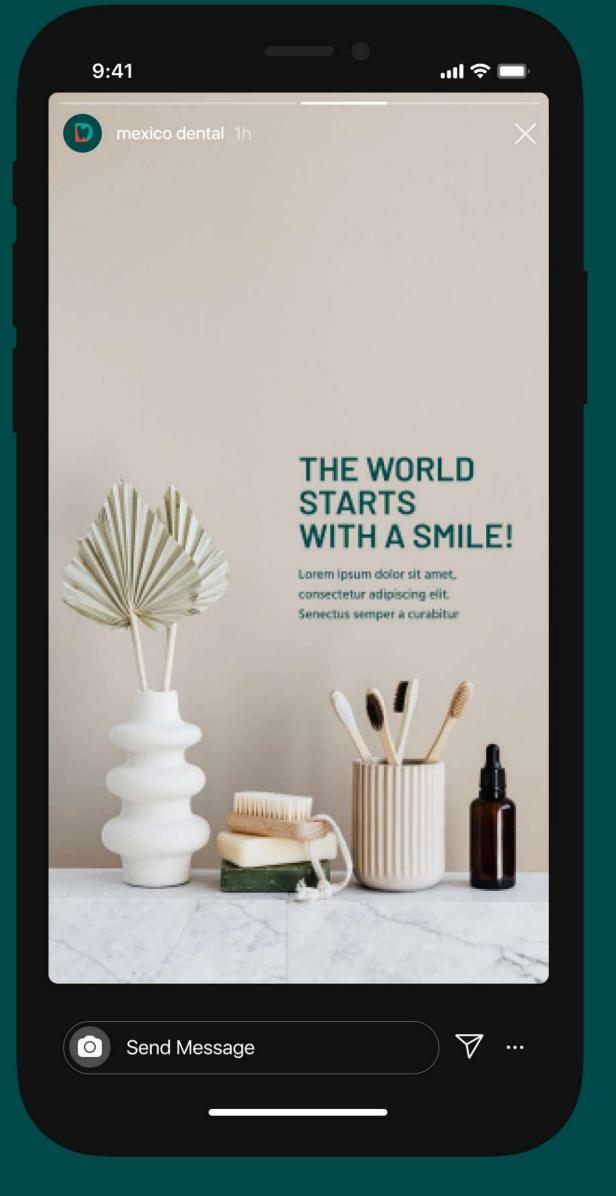
STORIES SIZE

The banners may be resized for Instagram Stories if needed.

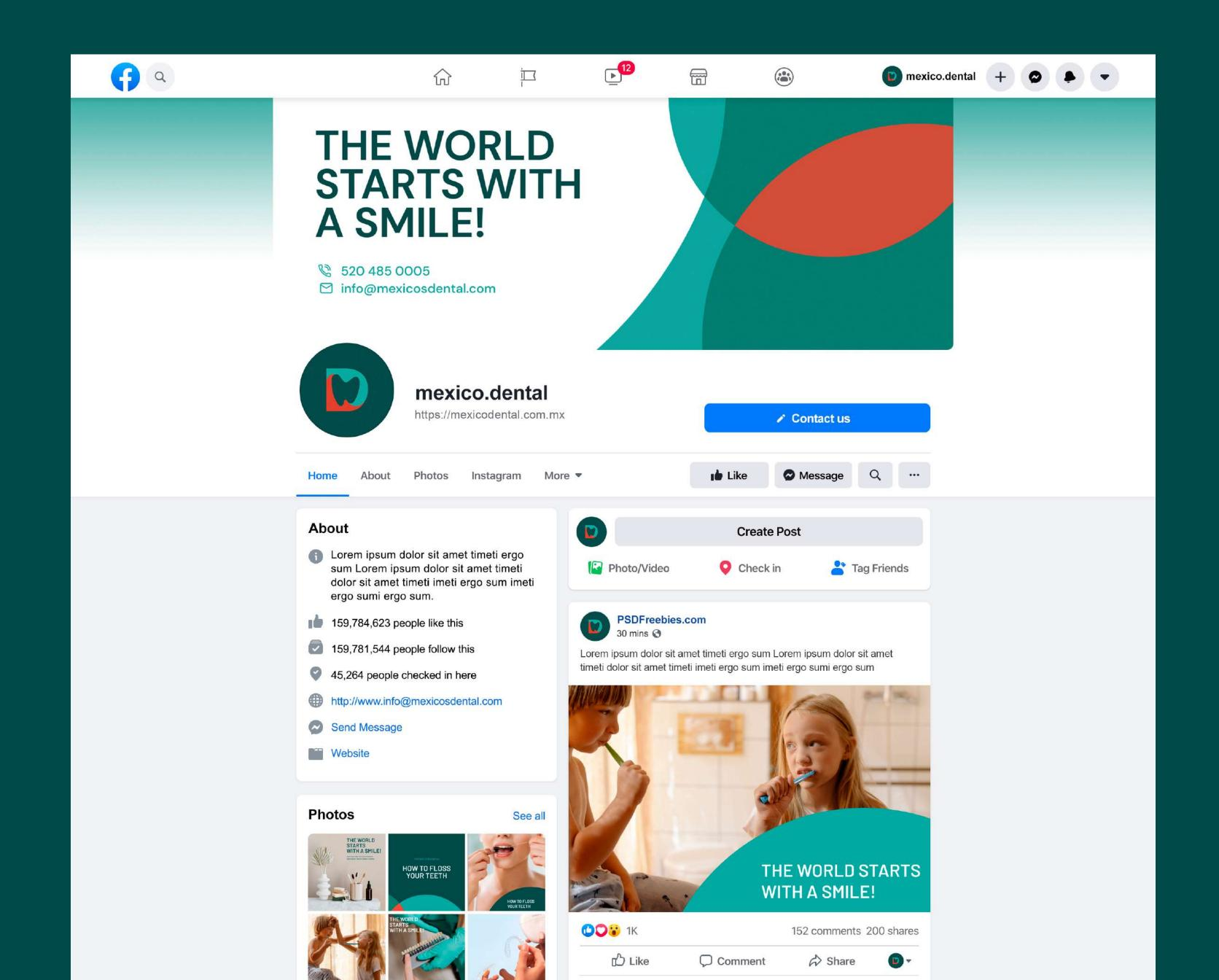




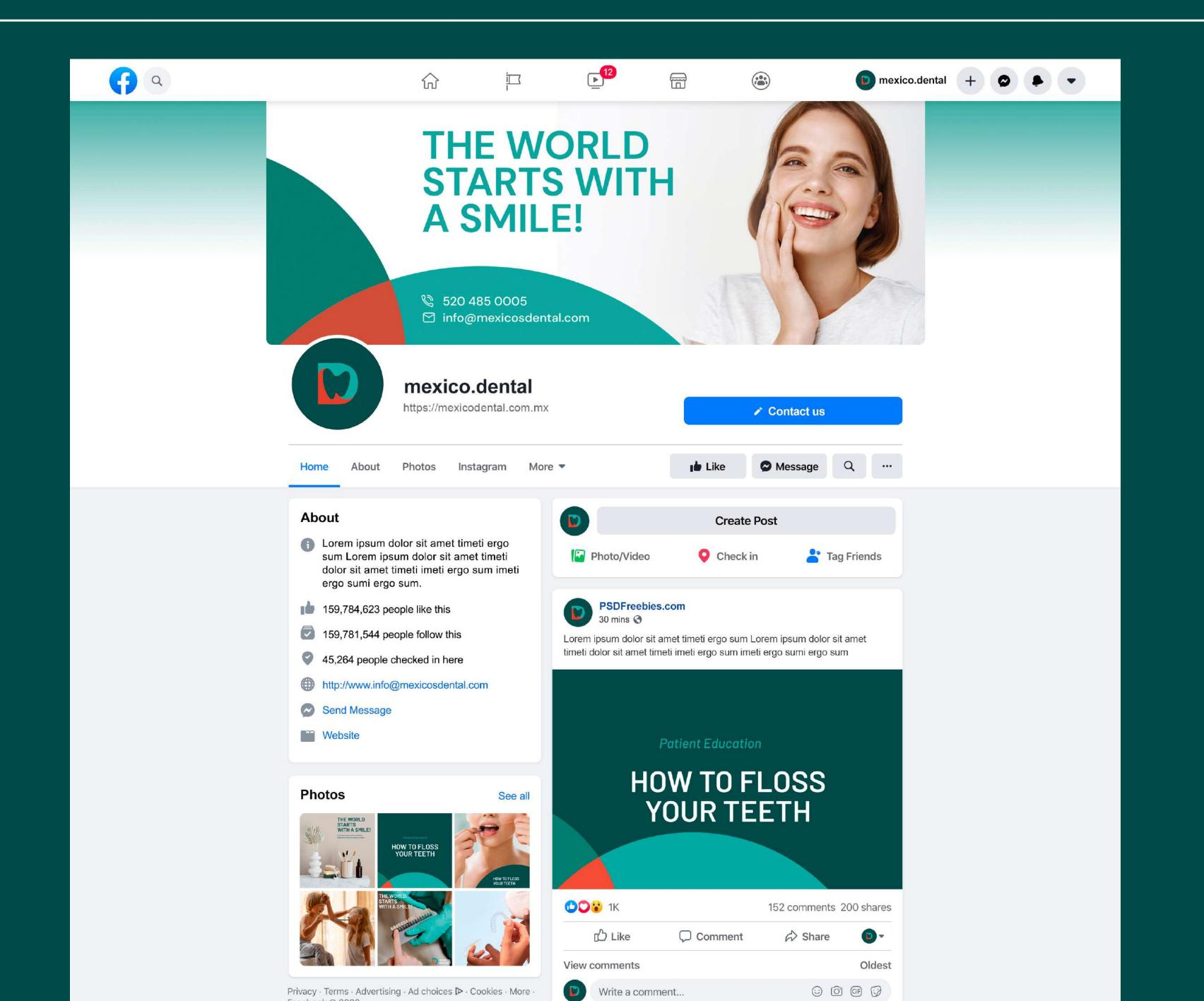




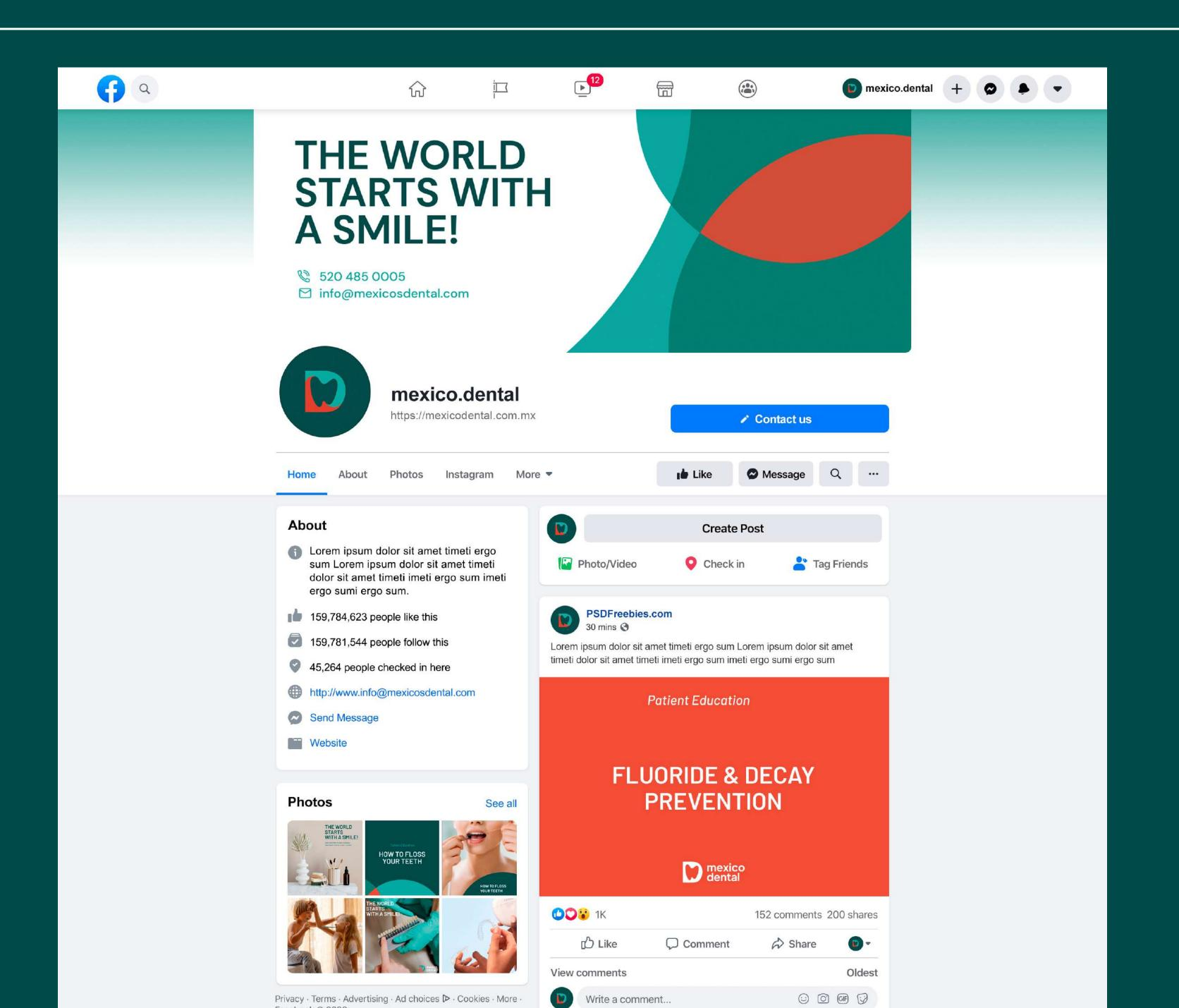
FACEBOOK COVER & POST



FACEBOOK COVER & POST



FACEBOOK COVER & POST



THANK YOU