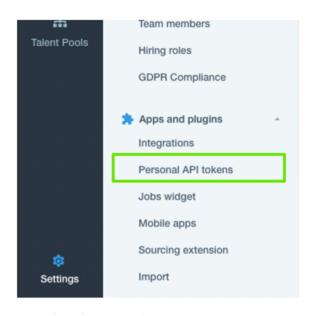
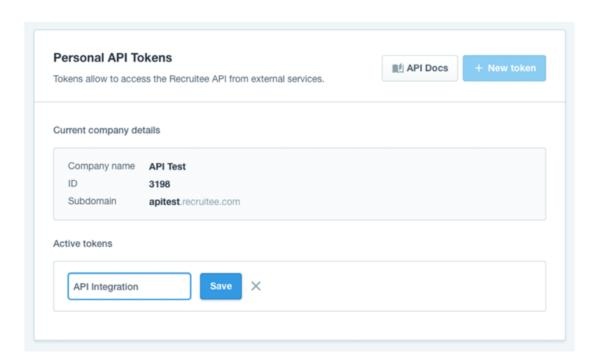
## How do I set up a Recruitee x mamgo integration?

Follow these 4 simple steps to quickly set up an integration between Recruitee and mamgo.

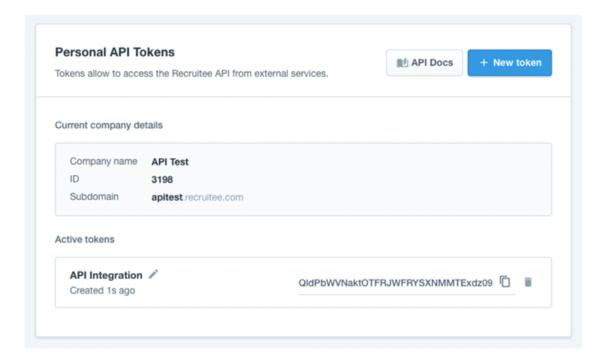
- 1. Let your mamgo Account Manager know that you would like to set up an integration between Recruitee and mamgo.
- 2. Generate a new API Token for mamgo.
- a) Within your Recruitee Dashboard navigate to Settings > Apps and plugins
  > Personal API tokens



b) Click on + New token, provide a label in the text box (e.g. mamgo) & click on Save.



- 3. **Send** your new API Token information below to your mamgo Account Manager (or to <a href="mailto:hello@mamgo.io">hello@mamgo.io</a>)
  - Company details (Company name, ID, Subdomain)
  - API Token key



4. Ready to go! Lean back as mamgo takes care finishing set up, testing and activating the integration for you.