

# THE BEDSIDE RANGE

### THE BEDSIDE **RANGE**







#### The Freeway Bedside Range. For the provider and the patient.

The Freeway Bedside Range features an array of lockers to suit both hospital budget and patient functionality.

Whilst MFC laminate-clad models offer cost efficiency, the Trespa® variants offer great durability. Both offer the option to easily replace panels if accidental damage occurs.

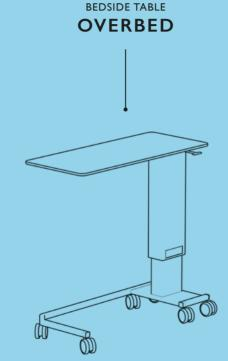
As always with Freeway products, the choice of 8 paint colours comes as standard!

Explore our Bedside range >









#### → What is included on the base models?

The bedside range is a comprehensive collection of durable and maintainable units. Included on your base model is your choice of model (low level, high level or overbed) and your choice of colour from 8 bright and bold varieties.

Amongst the Bedside Locker offering, several products have choices of 2 different cladding materials, 18mm MFC Laminate and ultra-durable 10mm Trespa®. Take your pick for what suits you best.

## I. CHOOSE YOUR MODEL TYPE

(low/high level or overbed)

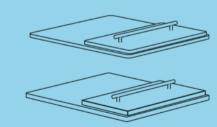
### I. CHOOSE YOUR COLOUR

(8 options available)

## 2. CHOOSE YOUR CLADDING TYPE (where applicable)







254 BEDSIDE RANGE FREEWAYMEDICAL.CO.UK 255



### WHY BUY FREEWAY? BECAUSE ALL



#### **Custom Colour Choice**

Every Bedside Locker in the range can be painted in one of 8 colours available, brightening the ward and making it like home for your patients.



#### **Modular Construction**

Cleverly designed and built, the panel-clad lockers can be dismantled and rebuilt without the need for tools or an engineer!



#### **Ultra Heavy-Duty Castors**

Featuring a triple ball-race bearing set, our castors and rubberised tyres are built to last and ensure effortless manoeuvring of a full Bedside Locker.

### THESE FEATURES ARE STANDARD!



#### **Keyless Digital Lock**

Our Bedside Lockers feature at least one secure compartment which uses a keyless digital locking system for patients to store their more valuable belongings.



#### Vast Bedside Range Choice

With a vast range of ready-to-use bedside products to choose from, we've got you covered. Just pick the model that fulfils your needs and a paint colour to complement your ward and let us, at Freeway Medical, do the rest.

256 BEDSIDE RANGE FREEWAYMEDICAL.CO.UK 257

TRESPA®

SURFACES

ONF-PIECE **METAL** SURROUND





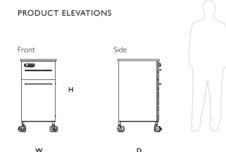
#### PRODUCT CODE

#### FW160-LAMINATE Bedside Locker

The 160 Bedside Locker offers a lockable drawer to safely store a patient's belongings and is cladded in a cost-efficient laminate surface.


#### DIMENSIONS

Height = 920mm Width = 500mm Depth = 480mm



#### MFC LAMINATE SURFACES





#### MODULAR CONSTRUCTION



All key components can be easily cleaned, removed and replaced tool-free!

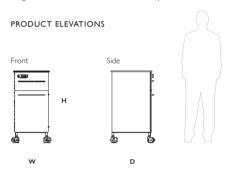
#### PRODUCT CODE

#### FW160-TRESPA Bedside Locker

Trespa® cladding on this single drawer and single compartment bedside locker guarantees durability and robustness to withstand ward wear and tear.

#### DIMENSIONS

Height = 920mm Width = 500mm Depth = 480mm



#### ULTRA DURABLE TRESPA® SURFACES



FRAME/SURROUND COLOURS (included in price)

Orange

Yellow

Green

CALL US NOW FOR MORE INFO ON 01635 866717 OR EMAIL SALES@FREEWAYMEDICAL.CO.UK

KEYLESS DIGITAL LOCK (included in price)





FRAME/SURROUND COLOURS (included in price)

Orange

Yellow

Green

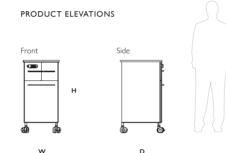
#### PRODUCT CODE

#### FW165-LAMINATE Bedside Locker

Brighten hospital wards with your pick from 8 colours – bold blue, striking pink or even crisp white. The choice is yours and makes all the difference in lifting the mood.

#### DIMENSIONS

Height = 920mm Width = 500mm Depth = 480mm



#### MFC LAMINATE SURFACES



# IDMM TRESPA® SURFACES This model only ONE-PIECE METAL SURROUND \*Basket shown is for demonstrational purposes only and is not included.

#### KEYLESS DIGITAL LOCK (included in price)



#### MODULAR CONSTRUCTION



All key components can be easily cleaned, removed and replaced tool-free!

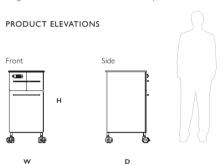
#### PRODUCT CODE

#### FW165-TRESPA Bedside Locker

Our Bedside Lockers are designed in a modular construction with a main one-piece metal surround, for ease when dismantling or to enable a thorough deep clean.

#### DIMENSIONS

Height = 920mm Width = 500mm Depth = 480mm



#### ULTRA DURABLE TRESPA® SURFACES



FRAME/SURROUND COLOURS (included in price)

Orange





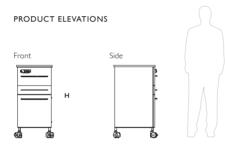
#### PRODUCT CODE

#### FW170-LAMINATE Bedside Locker

Multiple variations of designs give you the choice to pick what you think would be most suited for your ward patients, like this model with two drawers and a compartment.

#### DIMENSIONS

Height = 920mm Width = 500mm Depth = 480mm



#### MFC LAMINATE SURFACES



# IOMM TRESPA® SURFACES the model only ONE-PIECE METAL SURROUND

#### KEYLESS DIGITAL LOCK (included in price)

Keyless everyday operation with master key for maintenance or forgotten codes.

#### MODULAR CONSTRUCTION



All key components can be easily cleaned, removed and replaced tool-free!

#### PRODUCT CODE

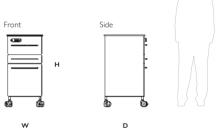
#### FW170-TRESPA Bedside Locker

Heavy-duty castors, included on all our bedside range, allow for effortless manoeuvring of these bedside lockers to rearrange or move in emergencies with ease.

#### DIMENSIONS

Height = 920mm Width = 500mm Depth = 480mm

#### PRODUCT ELEVATIONS



#### ULTRA DURABLE TRESPA® SURFACES



ONE-PIECE

METAL

SURROUND





#### FRAME/SURROUND COLOURS (included in price)



#### PRODUCT CODE

#### FW180A-LAMINATE Bedside Locker Wardrobe

Each one of our bedside range models has at least one lockable patient drawer for valuable with a keyless digital lock with programmable codes so your patient can have peace of mind.

#### DIMENSIONS

Height = I455mm Width = I000mm Depth = 480mm

# PRODUCT ELEVATIONS Front Side W D

#### MFC LAMINATE SURFACES





KEYLESS DIGITAL LOCK (included in price)



#### MODULAR CONSTRUCTION



All key components can be easily cleaned, removed and replaced tool-free!

Medical

#### RODUCT CODE

#### FW180A-TRESPA Bedside Locker Wardrobe

180A Trespa® Bedside Locker has vast amounts of storage space, with compartments ideal as a wardrobe, for shoes, for personal belongings and more.

#### DIMENSIONS

Height = **I455mm** Width = **I000mm** Depth = **480mm** 

# PRODUCT ELEVATIONS Front Side

#### ULTRA DURABLE TRESPA® SURFACES







#### FRAME/SURROUND COLOURS (included in price)



#### PRODUCT CODE

#### FW180B-LAMINATE Bedside Locker Wardrobe

The economical laminate cladding on the front of Bedside Lockers is a great way to make budget go further without sacrificing equipment quality.

#### DIMENSIONS

Height = **I455mm** Width = **I000mm** Depth = **480mm** 

# PRODUCT ELEVATIONS Front Side W D

#### MFC LAMINATE SURFACES





KEYLESS DIGITAL LOCK (included in price)



#### MODULAR CONSTRUCTION



All key components can be easily cleaned, removed and replaced tool-free!

ONE-PIECE

**METAL** 

SURROUND

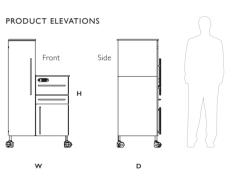
#### RODUCT CODE

#### FW180B-TRESPA Bedside Locker Wardrobe

The ultra durable Trespa® cladding offers the ultimate longevity of a unit even on larger Bedside Lockers such as the Trespa® 180 series.

#### DIMENSIONS

Height = 1455mm Width = 1000mm Depth = 480mm



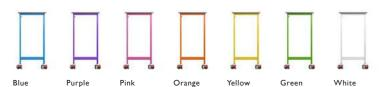
#### ULTRA DURABLE TRESPA® SURFACES







#### FRAME/SHELF COLOURS (included in price)



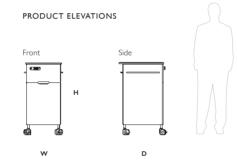
#### PRODUCT CODE

#### FW260 Bedside Locker for Life

The Locker for Life is exactly how it sounds; a long-term, cost-effective solution. We are proud to introduce such a model; engineered with precision in terms of the most durable materials used and simple modular deconstruction, for the easy replacement of damaged panels.

#### DIMENSIONS

Height = 920mm Width = 500mm Depth = 480mm



#### KEYLESS DIGITAL LOCK (included in price)

Keyless everyday operation with master key for maintenance or forgotten codes.





EASY TO DO TOOL-LESS MAINTENANCE

Step 3: Clean thoroughly or replace necessary parts for longevity of your Locker for Life.

ULTRA DURABLE TRESPA® SURFACES



268 BEDSIDE RANGE CALL US NOW FOR MORE INFO ON 01635 866717 OR EMAIL SALES@FREEWAYMEDICAL.CO.UK

**BUMP** 

PROTECTOR





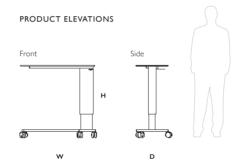
#### PRODUCT CODE

#### FW300 Bedside Overbed Table (white only)

The Bedside Overbed Table has been carefully designed to maximise product-life with durable Trespa® worktops, whilst considering comfort and practicality for the patient, with a height adjustable column.

#### DIMENSIONS

Height = **720-1100mm** Width = **920mm** Depth = **420mm** 



#### ULTRA DURABLE TRESPA® WORKTOP



#### PRODUCT CODE

#### FW301 Bedside Overbed Table Bump Cover (6 colour options)

Add a splash of colour from 6 choices to liven up the ward as well as some extra product protection with an optional coloured bumper.

#### DIMENSIONS

Height = 600mm Width = 102mm Depth = 170mm

#### PRODUCT ELEVATIONS

Front Side

#### OPTIONAL BUMPER COLOURS (available separately)



ADJUSTABLE HEIGHT RANGE OF 380MM







#### Freeway Medical

Unit 15-16, Colthrop Business Park, Colthrop Lane, Thatcham, Berkshire, RG19 4NB.

**Tel:** 01635 866 717 **Fax:** 01635 866 347

Web: freewaymedical.co.uk
Email: sales@freewaymedical.co.uk