



## **DISCLAIMER**

This presentation has been prepared Adacel Technologies Limited (ACN 079 672281) (Adacel or the Company). The information contained in this presentation is current at the date of this presentation. The information is a summary overview of the current activities of the Company and should be read in conjunction with the Company's disclosures lodged with the Australian Securities Exchange, including the Company's Appendix 4D lodged on 12 August 2021.

This document contains certain "forward-looking statements". Indications of, and guidance on, future earnings and financial position and performance, including Adacel's financial year 2020 outlook, are forward-looking statements, as are statements regarding Adacel's plans and strategies. Such forward-looking statements are not guarantees of future performance and involve known and unknown risks, uncertainties and other factors, many of which are beyond the control of Adacel, which may cause actual results to differ materially from those expressed or implied in such statements. Adacel cannot give any assurance or guarantee that the assumptions upon which management based its forward-looking statements will prove to be correct or exhaustive, or that Adacel's business and operations will not be affected by other factors not currently foreseeable by management or beyond its control. Such forward-looking statements only speak as at the date of this document and Adacel assumes no obligation to update such information.

This presentation includes certain financial measures that are not recognized under Australian Accounting Standards (AAS) or International Financial Reporting Standards (IFRS). Such non-IFRS financial measures do not have a standardized meaning prescribed by AAS or IFRS and may not be comparable to similarly titled measures presented by other entities, and should not be construed as an alternative to other financial measures determined in accordance with AAS or IFRS. Recipients are cautioned not to place undue reliance on any non-IFRS financial measures included in this presentation.

All references to dollars are to Australian currency unless otherwise stated. The release, publication or distribution of this presentation in jurisdictions outside Australia may be restricted by law. Any failure to comply with such restrictions may constitute a violation of applicable securities laws.





## ADACEL AT A GLANCE

A LEADER IN AIR TRAFFIC MANAGEMENT, SIMULATION & TRAINING SOLUTIONS

Adacel | Public Company | Founded in 1987 | 200 Employees



US Simulation & Training and customer support



Air Traffic Management (ATM) and International Simulation & Training business



Direct field support to Royal Australian Air Force (RAAF) and Air Services Australia

### **PRIMARY CUSTOMERS**



Air Navigation Service Providers



Defense & Government Organizations



Aviation Training Institutions



250+LOCATIONS



**40+COUNTRIES** 





# FY2021 - ADACEL KEY FIGURES

**REVENUE** 

\$40.2 million

**GROSS MARGIN** 

\$16.1 million

40.1% of

revenues

EBITDA \$9.8 million

PROFIT BEFORE TAXES (PBT) \$7.7 million

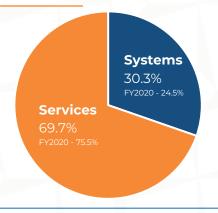
**NET CASH** 

\$11.6 million

Improved financial performance across all major financial indicators

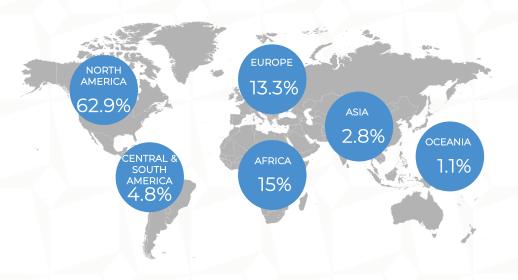
#### TWO OPERATING SEGMENTS

(breakdown of sales by operating segment)



#### DIVERSIFIED GEOGRAPHICAL PRESENCE

(breakdown of sales by geographic region)







## FY 2021 HIGHLIGHTS

### IMPROVED PERFORMANCE ACROSS ALL MAJOR INDICATORS

#### Services Segment

- Delivered improved gross margin: **52.3%** in FY2021 compared to 50.5%.
- ATOP continues to be a significant contributor to the services segment

#### Systems: Segment

- The delivery of Air Traffic Control Common Simulators (ACS) units to the US Army via General Dynamics
- New orders for ATM systems' technical refresh delivered to DSNA/DTI in Cayenne
- New MaxSim functionalities delivered to USAF
- Technical refresh for RAAF
- Completed two phases of Performance-Based Operations (PBO) for NavPortugal





## **2021 HIGHLIGHTS**

### IMPROVED PERFORMANCE ACROSS ALL MAJOR INDICATORS

- Profit before tax more than triples from \$2.2 million to \$7.7. million
- Cash more than doubles to \$11.5 million on strong operational cash conversion
- Gross Margin improvement to 40.1% of revenues compared to 35.2% last year
- PBT of 19.1% of revenues compared with 5.5% last year

#### Outlook

- The Company has elected to change its presentation currency from Australian dollars ("AUD") to United States dollars ("USD") effective 1 July 2021
- Our earning guidance for FY 2022 is a PBT between US\$5.7 million and US\$6.0 million compared to US\$5.7 million in FY2021



# **ADACEL'S SOLUTIONS**

FLAGSHIP SOLUTIONS: AURORA



#### **Improves**

Airspace efficiency | Levels of service Controller productivity



Latest CNS/ATM Technologies



Advanced ATM automation
Oceanic | En-route | Approach | Tower control



Scalable | Customizable | Affordable





# **ADACEL'S SOLUTIONS**

## FLAGSHIP SOLUTIONS: MAXSIM



Air traffic control simulation and training



High accuracy of airports and aircraft.



Lexix - state-of-the-art speech recognition system



Easy customization of training lessons



Agile scalability, from 360-degree set up to a desktop or mobile system







## **SUPPORT SERVICES**

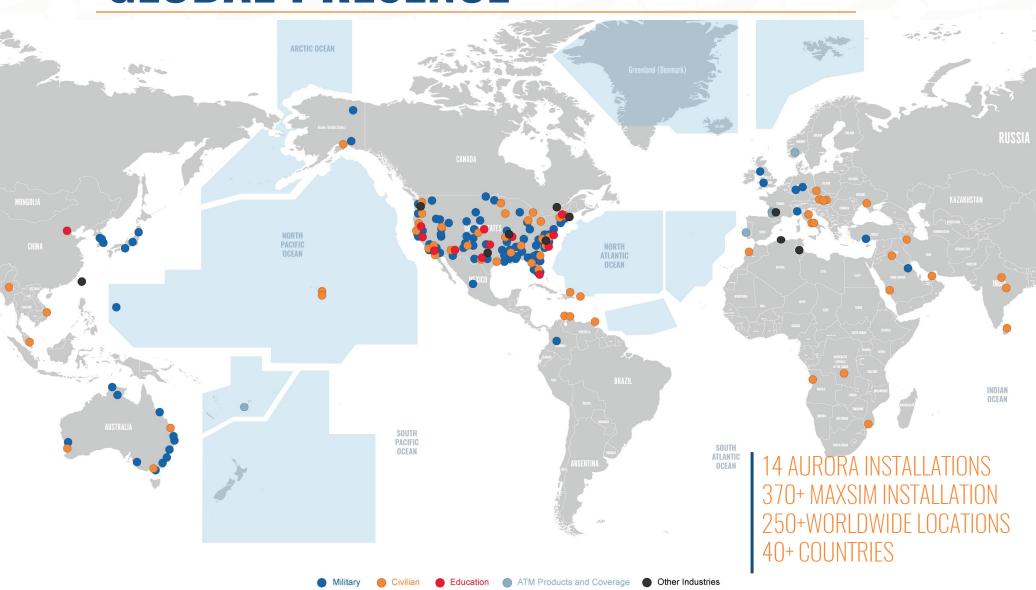
## IN CLOSE PARTNERSHIP WITH OUR CUSTOMERS

- Conceptualization, development, and implementation of customers' training programs
- Training new and seasoned air traffic control specialists
- Ensure all ATC training materials meet the latest regulatory government guidelines
- Ongoing systems administration and maintenance
- Field Service Representatives as needed deployed at customer locations





# **GLOBAL PRESENCE**





# **OUR PARTNERS AND CUSTOMERS**





# **AIR NAVIGATION SERVICE PROVIDERS**

































# **GOVERNMENT ORGANIZATIONS**





















# ATC EDUCATIONAL ORGANIZATIONS



























## **INDUSTRY PARTNERSHIPS**







































# **CORPORATE OVERVIEW**

### Appendix





CAPITAL STRUCTURE	
Shares on issue	75.95m
Share price as of 6 August 2021	\$1.02
Share price as of 14 August 2020	\$0.55
Market Capitalisation	\$77.77 million
Net cash as of 30 June 2020	\$11.6 million
Dividend per share	6 cents per share





# **MEET OUR TEAM**

### Senior Management



**Daniel Verret** 



**Kevin Pickett**Vice President - Operations



**Michael Saunders**Vice President – Business Development and Strategy

### Board of Directors



Michael McConnell

Non-Executive Chairman



Peter Landos BEco (ANU)

Non-Executive Director



Silvio Salom

Non-Executive Director



Natalya Jurcheshin, B.Comm, CA
Non-Executive Director



Rebecca Weir
Company Secretary





## **CONTACT US**

### Adacel Systems, Inc

9677 Tradeport Drive Orlando, Florida 32827 USA

Tel.: +1 (407) 581 1560 Fax: +1 (407) 581 1581

#### Adacel, Inc

895 De La Gauchetière West Suite 300 P.O. Box 48 Montréal, Québec H3B 4G1 Canada

### Adacel Technologies, LTD

29/3 Westside Avenue Port Melbourne, Vic, 3207 Australia

**Investor Relations: Contact:** 

Daniel Verret, CEO, Adacel

Tel.: +1 (514) 636 6365 Fax: +1 (514) 636 2326 Rebecca Weir, Company Secretary

Tel.: +61 (0) 424 685 041



