





EPA CERTIFIED 2020.

FULL COMBUSTION AIR CONTROL.



SPARTHERM GERMANY



SPARTHERM POLAND



SPARTHERM FRANCE





SPARTHERM ITALY



DRU NETHERLANDS





BRULA

WHO WE ARE

The living room is a symbol of shared place, accompanied by the dreams to create a thing of timeless beauty and relaxation."

Fire symbolizes the beginning of culture. Its sight is pure magic – watching flames dancing in a moment of casualness, comfort and warmth.

These days, fire in our living space expresses the highest of all feelings. A contemporary fireplace in the living room achieves this feeling of total coziness and well-being.

Puristic and timeless designs of our fireplaces not only set impressive statements in your home, but create a completely new, mesmerizing atmosphere.





OUR VALUES

Quality

From the start in 1986, our philosophy has always been developing fireplaces that feature designs and techniques never seen before. Spartherm units are designed and manufactured to the highest standards possible, using only the best materials - the result are products striving for perfection in terms of contemporary design and longevity.

Safety

Besides being a pioneer in innovation and functionality, our main concern is your safety. Therefore we meticulously take care about the security of all our products, no matter if it's a wood, gas or an ethanol appliance. Countless hours of testing, special safety features and reliable components ensure that our products meet the highest standards possible.

Customers

The fact that in only 30 years our company grew to one of the leading players in the fireplace industry with over 1000 employees didn't change our values at all – building close, sustainable relationships with all our customers worldwide. And since we are a family-owned business, we know our roots and hold on to these values, because they made us what we are today.

Service

We pride ourselves on the best service to back up our world class products. Reliable after-sales service and the availability of spares and advise are a important part of the customer satisfaction.













HEAT MANUFACTURE

The Spartherm Brand stands for innovation and design. The philosophy of quality and design are ingrained in our development, production and service to our customers.

Spartherm is one of the largest producers of fireplaces, inserts and stoves in Europe. With two factories with a total of $35,000~\text{m}^2$ of production space we plan, develop and manufacture more than 60,000~units per year from one single source.

The basis of our success? The high technical quality of the stoves combined with stylish design and consistent innovations in the sector of combustion technology. That is the status quo and it will stay that way. A promise you can rely on.



MADE IN GERMANY

THE BENEFITS FOR YOU

HIGH TECHNICAL QUALITY COMBINED WITH WELL - BALANCED DESIGN.



Quality and variety

Whether as an inspired vision of the fireplace inserts or in terms of the reliability and meticulous manufacturing of the products, SPARTHERM's high quality standards are unrivalled. Contemporary design and technological perfection are the hallmarks of all SPARTHERM fireplace inserts.

Gerhard Manfred Rokossa
Founder and owner

CHOOSE THE INSTALLATION OPTION

THAT SUITS YOUR NEEDS!

- MASONRY INSERTS
- ZERO CLEARANCE FIREPLACES







SPARTHERM 600 INSERT



SPARTHERM 700 INSERT



- SEPERATE COMBUSTION AIR INLET Ø125MM-5"; ORIENTATION BACKWARD OR DOWNWARD
- CHIMNEY CONNECTION 6";
 ORIENTATION BACKWARD OR UPWARD
- ADJUSTABLE LEVELING FEET 10-20 MM
- SWING DOOR HINGE DOOR
- FIREPLACE LINING: FIRECLAY AND VERMICULITE



- SEPERATE COMBUSTION AIR INLET Ø125MM-5"; ORIENTATION BACKWARD OR DOWNWARD
- CHIMNEY CONNECTION 6";
 ORIENTATION BACKWARD OR UPWARD
- ADJUSTABLE LEVELING FEET 10-20 MM
- SWING DOOR HINGE DOOR
- FIREPLACE LINING: FIRECLAY AND VERMICULITE

CHOOSE YOUR
FRAME TO FINISH
THE INSTALLATION.

AVAILABLE FRAME FINISHES

60 MM - 2 3/8"

80 MM - 3 1/8"
100 MM - 3 15/16"

Fireplace Insert



Standard





SPARTHERM INSERTS

OPEN TO MODERN SAFETY CONCEPTS

Spartherm fireplaces have been known for their innovative and aesthetic solutions for 30 years. Our prime objective is to support every possible design idea and every creative aspiration. With our knowledge and experience, we ensure that our inserts are the very best of fireplace design and technology.



A FASCINATING INTERPLAY OF ELEMENTS.

A variety of options to suit your individual needs. Spartherm offers a new range of fireplaces to the North American market. The difference is the burning technology, the heat output, the nice and the cozy fire. A clear glass in combination with a smooth flame shows the more than 30 years experience in fire technology of Spartherm. Choose your style the technology runs throughout the range.



SPECIFICATIONS-INSERT/ZERO CLEARANCE/MODULE

	600 INS/ZC/STOVE.	700 INS/ZC/STOVE
Tested EPA emmission particular rate (2020)	1,67 g/hr	1,14 g/hr
Air control options	Full air control.	Full air control.
Min/Max output BTU	10.500-47,000 BTU	13.500-49,000 BTU
Chimney connection size	6"	6"
Log size	18"	21"
Chimney size	6"-7"	6"-7"

Chimney type 6" or 7" by the standard: UL 103-HT or ULC S-629. Complete range can be connected to outside combustion air-5" connection.





MODULAR FREESTANDING STOVE

ENJOY A FIRE IN A CONTEMPORARY FRAMEWORK.

The best Place for your Fire.

An design feature in any room.

You choose the modular system to suit your needs.

MODULAR FREESTANDING STOVE

CHOOSE BETWEEN THREE BASES FOR YOUR PERFECT FIREPLACE

Environment-friendly heating

Tested to the highest required environmental standards. You can enjoy a fully adjustable, clean fire in the comfort of your home.









MASONRY INSERTS

PERFECT COMFORT AT HOME

More than just function

The SPARTHERM fireplace inserts offer perfect functionality and a modern and stylish appearance, as well as being easy and uncomplicated to install. They fit in stylishly with your particular ambience and don't just fill the empty space of an open fireplace but allow it to radiate in a completely new splendour.

MASONRY INSERTS

INNOVATION AND FUNCTION TO CREATE THE PERFECT FLAME.

High efficient combustion

We have the highest requirements for the latest fireplace insert technology. We therefore rely on our own innovations for even higher efficiency and optimal energy usage for your fireplace.

High-quality materials, the best craftsmanship, the highest level of functionality and the longest service life, that is SPARTHERM quality that you can rely on.



DESIGN ZERO CLEARANCE FIREPLACE.

ENJOY YOUR FIRE IN A SAFE ZERO CLEARANCE INSTALLATION.

Stylish design combined with practical installation solutions.

A feeling of warmth, cosiness and the fascination of flickering flames – quality of living enters a new dimension. Your new zero clearance fireplace allows you to immediately enjoy flickering flames in a "controlled" and more comfortable form. A very well sealed fireplace provides 100% protection against flying sparks and smoke nuisance into living areas.









ZERO CLEARANCE FIREPLACE ZERO CLEARANCE FIREPLACE.

THE RIGHT SETTING
FOR MORE SAFETY.
ZERO CLEARANCE.

Your Benefit for Zero Clearance

The key benefits of a zero clearance fireplace is the freedom of choice of a new installation with maximum safety.

FREEDOM OF CHOICE TO ADJUST THE SETTING OF YOUR FIREPLACE.

WITH THE SPARTHERM RANGE
OF INSERTS, ZERO CLEARANCE
FIREPLACE AND MODULAR STOVE,
YOU CAN NOW ENJOY A FULLY
ADJUSTABLE, SAFE AND EFFECTIVE FIRE.

DOOR OPENER



HIGH QUALITY



The 600 and 700 fireplace insert match perfectly to your living room, regarding function, modern appearance and uncomplicated installation.






MADE BY SPARTHERM



PRINTED CERAMIC GLASS PANE



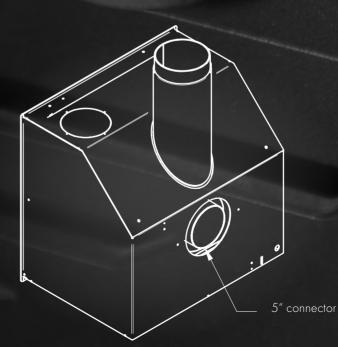
High technical quality combined with a well-balanced design. With Spartherm 600 and 700 inserts, you can now enjoy your fireplace with even more warmth and greater safety.

AIR CONTROL



THE AIR SYSTEM CONNECTION

Complete range can be connected to outside combustion air - 5" connection.

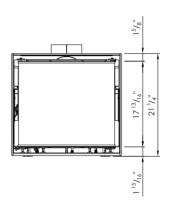


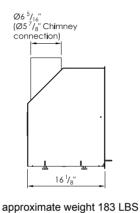
TECHNICAL DATA MASONRY INSERT

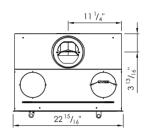


MASONRY

SPARTHERM-600-IN





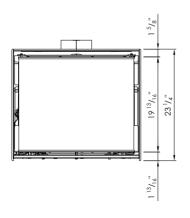


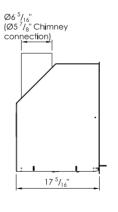
Front view

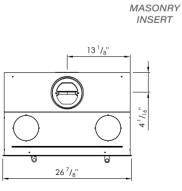
Side view

Top view

SPARTHERM-700 -IN







approximate weight 250 LBS

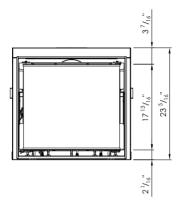
TECHNICAL DATA ZERO CLEARANCE FIREPLACE

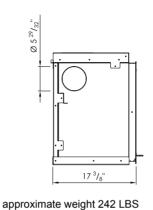
SPARTHERM-600 -ZC

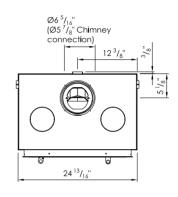
ZERO CLEARANCE **FIREPLACE**

ZERO CLEARANCE

FIREPLACE

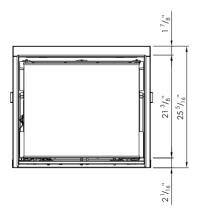


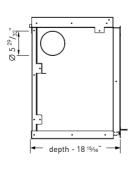




Side view

SPARTHERM-700 -ZC





 \emptyset 6 ${}^{5}/_{16}$ " (\emptyset 5 ${}^{7}/_{8}$ " Chimney connection) $14^{3}/_{8}$ " 28 13/16"

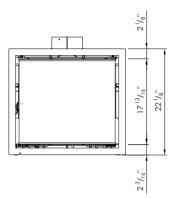
approximate weight 290 LBS

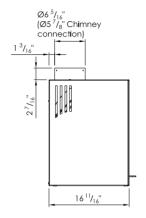
TECHNICAL DATA MODULAR INSERT

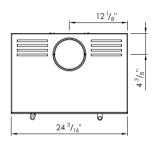
MODULAR

MODULAR **FREESTANDING** STOVE









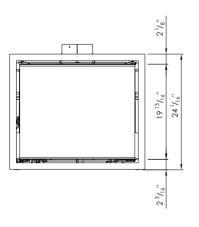
approximate weight 205 LBS

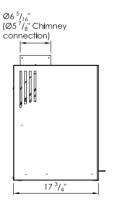
Side view

Top view

SPARTHERM-700-MO

SPARTHERM-600-MO

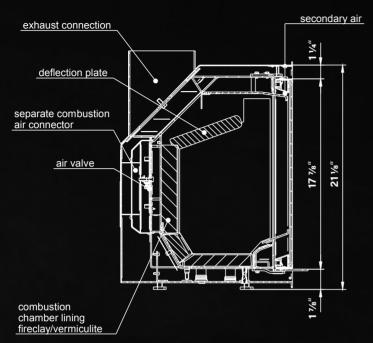




MODULAR MODULAR Ø6 ⁵/₁₆" (Ø5 ⁷/₈" Chimney **FREESTANDING** STOVE connection) 14 ¹/₁₆" 28 ¹/₈"

approximate weight 227 LBS

SPARTHERM-600 INSERT PROFILE

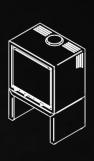




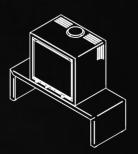
SPARTHERM-600-MO



SPARTHERM-600 -MO WITH BASE A



SPARTHERM-BASE B 600 -MO

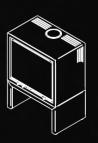


SPARTHERM-BASE C 600 -MO

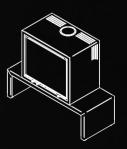
SPARTHERM-700 -MO



SPARTHERM-700 -MO WITH BASE A

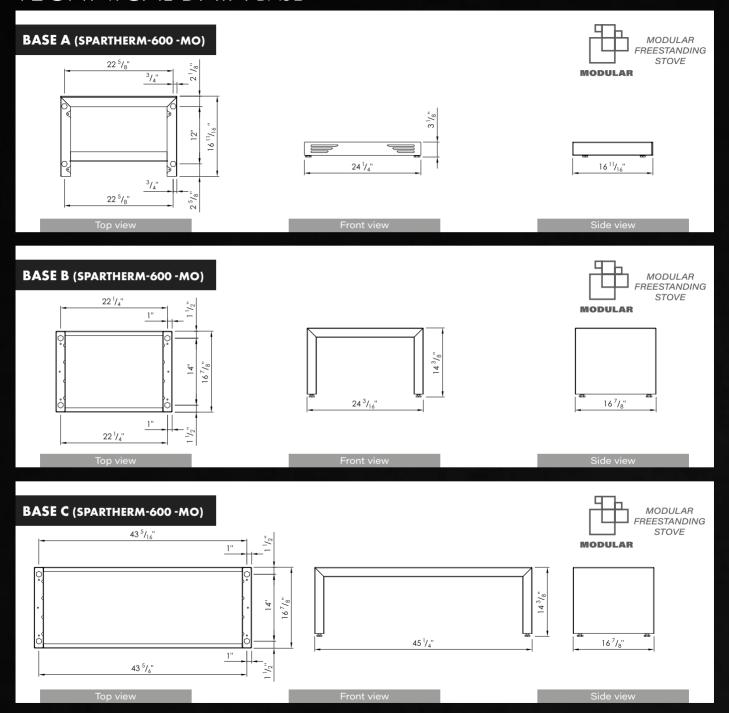


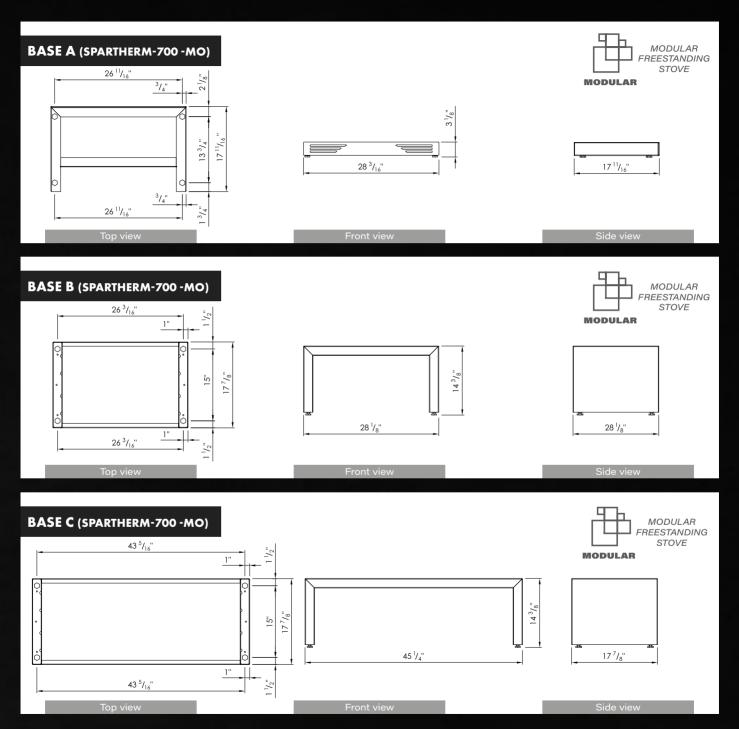
SPARTHERM-BASE B 700 -MO



SPARTHERM-BASE C 700 -MO

TECHNICAL DATA BASE











SPARTHERM Feuerungstechnik GmbH

Maschweg 38 · 49324 Melle · Germany Tel. +49 5422/94 41-0 · Fax +49 5422/94 41-14 m.aumann@spartherm.com · www.spartherm-america.com Please note that this is not a installation manual. Units have been placed for marketing purposes. Please refer to the installation manual for official installation instructions.